DISSERTATIONES BIOLOGICAE UNIVERSITATIS TARTUENSIS 365

ANU LEPIK

Plant competitive behaviour: relationships with functional traits and soil processes





DISSERTATIONES BIOLOGICAE UNIVERSITATIS TARTUENSIS 365

DISSERTATIONES BIOLOGICAE UNIVERSITATIS TARTUENSIS 365

ANU LEPIK

Plant competitive behaviour: relationships with functional traits and soil processes



Department of Botany, Institute of Ecology and Earth Sciences, Faculty of Science and Technology, University of Tartu, Estonia

Dissertation was accepted for the commencement of the degree of *Doctor philosophiae* in plant ecology at the University of Tartu on August 29, 2019 by the Scientific Council of the Institute of Ecology and Earth Sciences, University of Tartu

- Supervisors: Dr. Marina Semchenko, University of Manchester, UK Prof Kristjan Zobel, University of Tartu, Estonia
- Opponent: Dr. Erik Trond Aschehoug, Norwegian University of Life Sciences, Norway

Commencement: Room 218, 40 Lai Street, Tartu, on December 12, 2019, at 10.15

Publication of this thesis is granted by the Institute of Ecology and Earth Sciences, University of Tartu

ISSN 1024-6479 ISBN 978-9949-03-236-5 (print) ISBN 978-9949-03-237-2 (pdf)

Copyright: Anu Lepik, 2019

University of Tartu Press www.tyk.ee

CONTENTS

LIS	ST OF ORIGINAL PUBLICATIONS	6
1.	INTRODUCTION	7
2.	MATERIALS AND METHODS	12
	distribution (Papers I, II, III) 2.2. Plant-soil feedback and nutrient cycling experiment	12
	(Paper IV)	17
3.	RESULTS	20
	tolerate their neighbours	20
	3.2. Root spatial distribution	25
	3.3. Kin recognition in temperate grassland plant species3.4. Effects of plant genetic diversity on plant-soil feedback	30 33
4.	DISCUSSION	37
CO	NCLUSIONS	43
SU	MMARY IN ESTONIAN	45
RE	FERENCES	48
AC	KNOWLWDGEMENTS	56
PU	BLICATIONS	57
CU	RRICULUM VITAE	130
EL	ULOOKIRJELDUS	132

LIST OF ORIGINAL PUBLICATIONS

This thesis is based on the following papers, which are referred to in the text by Roman numerals:

- I Semchenko, M., Lepik, A., Abakumova, M., & Zobel, K (2018) Different sets of belowground traits predict the ability of plant species to suppress and tolerate their competitors. *Plant and Soil*, 424(1–2), 157–169.
- II Lepik, A., Abakumova, M., Davison, J., Zobel, K. & Semchenko, M. (2019). Spatial mapping of root systems reveals inefficient soil exploration and a lack of territoriality in temperate grassland plants. *Manuscript in preparation*
- III Lepik, A., Abakumova, M., Zobel, K., & Semchenko, M. (2012). Kin recognition is density-dependent and uncommon among temperate grassland plants. *Functional Ecology*, 26(5), 1214–1220.
- IV Semchenko, M., Saar, S., & Lepik, A. (2017). Intraspecific genetic diversity modulates plant-soil feedback and nutrient cycling. *New Phytologist*, 216(1), 90–98.

Published papers are reproduced with the premission of the publishers.

The autohr's contribution to the papers:

Was responsible for ***, contributed substantially **, contributed *

	Ι	II	III	IV
Desigining the experiments				**
Data collection	**	**	***	***
Analyzing the results	**		**	*
Manuscript preparation	**	***	***	*

1. INTRODUCTION

Due to their sessile lifestyle, plants cannot choose their neighbours and plant individuals are strongly influenced by the surrounding vegetation (Turkington & Harper 1979; Aarssen & Turkington 1985; Ehlers & Thompson 2004; Fridley et al. 2007). Neighbouring plants may belong to the same species and be more or less genetically related (distantly related individuals, siblings or the same clone), or they may belong to a different species. Plant genotypes and species can vary in their resource needs and competitive ability affecting the chances that neighbouring genotypes and species can stably co-exist in the same community (Lavorel & Garnier 2002; Fridley et al. 2007; de Bello et al. 2010; Genung et al. 2012; Götzenberger et al. 2012). Easily measured morphological characteristics have been widely used in studies of plant community assembly as proxies of plant function and resource niches (Lavorel & Garnier 2002; de Bello et al. 2010; Götzenberger et al. 2012). However, the mechanistic links between measurable phenotypic traits and plant resource niches and competitive strategies are still poorly described, particularly for belowground traits. Furthermore, some species are phenotypically plastic and able to modify their traits depending on the genetic identity of their neighbours (Murphy & Dudley 2009; Biernaskie 2011; Dudley et al. 2013; Mercer & Eppley 2014). Phenotypic plasticity as a function of neighbour identity can modify competitive outcomes and have cascading effects on ecosystem processes, such as nutrient cycling (Schweitzer et al. 2005a), but empirical evidence for such effects is limited.

The principle of limiting similarity predicts stronger competition between species with similar trait values and it has therefore been suggested that only species with sufficiently different trait values can stably co-exist (MacArthur & Levins 1967; Chesson 2000). However, to promote co-existence, differences in traits have to reflect differences in plant resource niches. Many plant traits do not satisfy this assumption and instead reflect plants' competitive ability. Individual's success in competition can be achieved in two principal ways (Goldberg 1996). Firstly, plants can display an ability to suppress their neighbouring plants by taking resources up quicker that their competitors, resulting in negative impacts on their neighbours; this kind of behaviour is called competitive effect. Secondly, plants can have a good ability to tolerate competition from neighbouring individuals and maintain growth and reproduction despite lower resource availability due to uptake by neighbours; such ability is known as competitive response (Goldberg & Barton 1992; Goldberg 1996; Keddy et al. 1998). These two aspects of competitive ability are not mutually exclusive, but may have different implications for plant resource use efficiency and species co-existence (Aschehoug et al. 2016; Hart et al. 2018).

Plant size and resource assimilation rate have been considered as key plant traits that ensure competitive success (Goldberg 1996; Keddy et al. 2002). These traits are closely associated with competitive effects allowing plants with large individual size and fast growth rates to effectively suppress their neighbours.

Growing taller than neighbours and investing in light capture by producing large leaves with high specific leaf area and high nitrogen content have been shown to give plants an advantage in competition for light (Goldberg & Landa 1991; Kunstler et al. 2012; Herben & Goldberg 2014; Fort et al. 2014; Kraft et al. 2015; Bennett et al. 2016). These traits have been primarily linked with competitive effect ability, while traits relating to competitive response ability have been more difficult to identify. This remains to be a major knowledge gap in our understanding of plant competition, particularly in the light of recent theoretical advances demonstrating that the ability to tolerate competition from conspecific and heterospecific neighbours is key to competitive success (Hart et al. 2018).

It has been proposed that belowground traits are more likely to allow niche differentiation among species and explain variation in competitive response ability (Cahill Jr et al. 2005; Wang et al. 2010). The advantage of large individual size may be important aboveground as competition for light is strongly size-asymmetric, with a small difference in plant size conferring a large advantage in the suppression of neighbours (Weiner 1990). Competition for belowground resources is mostly symmetric, meaning that the success in competition is proportional to plant size (Casper & Jackson 1997; Cahill & Casper 2000). Plants also rely on roots for a wider range of resources, such as space, water, nitrogen, phosphorus and other macro- and micronutrients, and engage in complex microbial interactions (Casper & Jackson 1997; Kaye & Hart 1997; Cahill & Casper 2000). Plants may secure these different resources in many different ways and may be less reliant on large size for competitive success belowground. Therefore, it has been predicted that root traits might be better at predicting plants' tolerance towards neighbours than aboveground traits (Lauchlan et al. 1998; Schwinning & Weiner 1998; Cahill & Casper 2000; Belter & Cahill Jr. 2015). However, due to difficulties in obtaining belowground data, research on plant functional traits has primarily focused on aboveground characteristics and the knowledge of belowground traits and their contribution to competitive effect and response is limited. It has been shown that species with larger root systems – either greater biomass allocation to roots or higher specific root lengths – can be superior in competition (Wang et al. 2010; Ravenek et al. 2016). Rooting depth has been considered a major axis of niche differentiation among plants (Parrish & Bazzaz 1976; Berendse 1982). However, in recent years, this hypothesis was not supported and it was found that rooting depth may be more closely related to competitive ability rather than niche differentiation (Mommer et al. 2010; Kraft et al. 2015; Hoekstra et al. 2015). Instead, simultaneous differences in multiple traits, such as specific root length in combination with aboveground traits, have been found to promote niche differentiation and species co-existence in annual plant communities (Kraft et al. 2015; Bennett et al. 2016).

Beyond morphological root traits and rooting depth, the distribution of roots at small spatial scales may also significantly modify competitive interactions and the efficiency of resource uptake. However, due to methodological difficulties of characterising root spatial distributions, fine-scale rooting patterns

have rarely been quantified and related to competitive outcomes (Mahall & Callaway 1992; Semchenko, et al. 2007a). Plant root systems are often extensive, comprising kilometres of root length and thousands of root tips. As all roots originate from a single rooting point (except for clonal plants, which may have multiple rooting points), plant root behaviour (defined as morphological or physiological responses to external events; Silvertown & Gordon 1989) could be analogous to that of eusocial central-place foragers such as bees and ants. In this case, root tips are alike to closely related individuals serving the purpose of foraging and delivering resources to a central "nest-site" - the rooting point connected to above ground tissues. Root spatial distributions are expected to follow the ideal free distribution in the absence of competitors, minimising intraplant competition and maximising resource uptake efficiency (McNickle & Brown 2014). It has been shown that plants indeed invest root biomass into different soil patches in proportion to available resources (Robinson 1994; Hodge 2004). However, we still lack detailed measurements to determine whether plants attain an ideal free distribution at the scale of individual roots. Given that all roots are physically connected to each other and originate from a single rooting point, the spatial positioning of roots is likely to deviate from ideal free distribution and roots of the same plant are aggregated at small spatial scales, restricting the maximum efficiency with which plants can forage for resources (Robinson et al. 2003). However, plant species vary widely in root branching frequency and angles, creating a diversity of potential root spatial patterns as well as associated root construction costs (Lynch 1995; Rubio 2001; Mommer et al. 2010; Postma & Lynch 2012). For example, some species adopt the herringbone root branching pattern, which is characterised by high uptake efficiency but high construction costs. On the other hand, dichotomous root systems are cheaper to construct but offer low uptake efficiency (Fitter et al. 1991; Fitter & Stickland 1991; Dunbabin et al. 2004). How root architecture and associated spatial distributions relate to previously described plant growth strategies, and what are the consequences for plant interactions within and between species, is still poorly understood.

While plants have a limited ability to move and choose their neighbours, plants are able to exhibit high phenotypic plasticity in their traits when faced with competition for limiting resources. In limited light conditions plants are able to increase allocation to shoots, produce larger leaves and elongate stems and petioles (Weiher et al. 1999; Loehle 2000; Westoby et al. 2002); in conditions of nutrient limitation, on the other hand, plants invest more in root growth (Gersani et al. 2001; O'Brien et al. 2005). Such behaviour enhances the acquisition of limiting resources, but in situations where most individuals adopt the same behavioural pattern, the overall efficiency of resource acquisition may be reduced and each plant individual has a lower reproductive output than would be possible if plants restrained their allocation to resource-acquisitive organs. This phenomenon of individuals overexploiting a common resource due to collectively acting according only to their self-interest is called the tragedy of the commons (Hardin 1968) and it has been observed both in belowground

(Dudley & File, 2007; Falik, Reides, Gersani, & Novoplansky, 2003; Gersani et al., 2001; Gruntman & Novoplansky, 2004; but see Hess & De Kroon, 2007; Semchenko et al. 2007b) and above-ground competition (Anten 2002; Falster & Westoby 2003). Excessive allocation to resource-acquisitive organs at the expense of reproductive output is an evolutionary stable strategy when competing plants are unrelated to each other (Gersani et al. 2001). However, the situation changes when neighbouring plants are genetically closely related: by limiting their investment to root and shoot growth, plants can increase their fitness directly by allowing more resources to be invested into reproduction and as well as indirectly by reducing the competitive suppression of genetically related neighbours (Kelly 1996; Holzapfel & Alpert 2003; Semchenko et al. 2007a; Dudley & File 2007). The probability of having closely related neighbours depends on life-history traits, such as self-fertilization, barochory or clonal propagation (Turkington & Harper 1979; Cheplick 1992). When the probability to grow next to a closely related individual is sufficiently high, plants can benefit from neighbour recognition ability and adopting a cooperative behaviour towards close relatives (Hamilton 1964; Waldman 1988; Dudley & File 2007).

The ability to recognize genetically related plants and change root/shoot allocation to reduce competition with siblings has been shown in a few studies (Dudley & File 2007; Biedrzycki et al. 2010; Bhatt et al. 2011; Biernaskie 2011). Also, some plant species showed greater seed germination and seedling survival (Willson et al. 1987), higher flowering probability (Tonsor 1989) and greater allocation to reproduction when grown with siblings, suggesting that plant responses may have been shaped by kin selection (Donohue 2004; Biernaskie 2011). However, according to niche partitioning theory, closely related plants are expected to have more similar resource niches and experience stronger competition compared to genetically diverse groups (MacArthur & Levins 1967; Silvertown 2004). In support of niche theory, some studies have shown that plants exhibit lower shoot mass and lower reproductive output when grown with siblings compared to non-siblings (Escarre et al. 1994; Cheplick & Kane 2004). It is not yet possible to draw conclusions about how widely kin recognition is spread in natural plant communities, as usually only a single plant species is examined per study and a very limited set of traits is measured. Moreover, competition between plants is density-dependent and kin recognition may not be expressed equally at all neighbour densities but may depend to the severity of resource limitation and the relative costs and benefits of co-operative behaviour towards related individuals. Most of the studies on kin recognition have used a fixed neighbour density and the density-dependence of plant behaviour towards related neighbours remains unknown.

While plant behavioural responses to kin can have immediate consequences for plant fitness, associated morphological changes in plant traits may also influence ecosystem processes such as carbon and nitrogen cycling. Plant species diversity has been shown to play a significant role in regulating ecosystem functioning (Knops et al. 2002; Steinbeiss et al. 2008; Cong et al. 2014). Moreover, there is increasing evidence that intraspecific genetic diversity plays

an important role in species co-existence (Booth & Grime 2003; Whitlock 2014; Schoeb et al. 2015), increasing primary production (Crutsinger et al. 2006), enhancing litter decomposition (Schweitzer et al. 2005b) and increasing resistance to herbivores and pathogens (Zhu et al. 2000; Parker et al. 2010; Tooker & Frank 2012; Barton et al. 2015). In low diversity situations, plants possibly experience increased pathogen pressure and herbivore damage (Mitchell et al. 2002; Lau et al. 2008; Schnitzer et al. 2011). The mechanisms by which intraspecific genetic diversity can affect ecosystem functioning are still quite poorly understood. It has been shown that more diverse plant litter decomposes faster than expected (Schweitzer et al. 2005b; Wang et al. 2014) and it could be explained by providing a more complete range of substrates to a more diverse set of decomposers. Kin recognition and associated changes in the quantity and quality of litter could be an unexplored mechanism by which genetic diversity of co-existing plants could affect ecosystem processes. It has been shown that plants can produce roots with lower specific root length when subjected to cues of sibling as compared with non-sibling presence (Semchenko et al. 2014). Such changes in plant tissue properties can in turn influence microbial activity and composition, affecting soil functioning and feeding back to plant nutrition and fitness (known as plant-soil feedback; Bray, Kitajima, & Mack, 2012; Madritch & Lindroth, 2011; Whitham et al., 2006).

This thesis explores the variation in competitive ability and niche differentiation among common grassland species (I), the relationship between belowground traits and spatial root distributions (II), and examines the prevalence of kin recognition among grassland species (III) and its consequences for soil processes (IV). To address these themes, we performed a series of common garden experiments where a range of grassland species were grown in competition with other species and conspecifics of different genetic identiy and diversity. Plants were also subjected to soil previously occupied by plant groups of siblings or genetically diverse plants to examine the effects of kin and nonkin interactions on soil processes. The objectives of these studies were:

- 1) to determine which belowground traits enhance species' ability to suppress and tolerate neighbours and which traits or combinations of traits allow niche differentiation among common temperate grassland species;
- 2) to examine the efficiency of root spatial positioning across a range of grassland species in different neighbour density and identity settings;
- 3) to integrate root spatial patterns with previously measured size and morphological traits;
- 4) to determine if kin recognition is a widespread phenomenon, rather than an exception, in temperate grassland communities;
- 5) to determine how kin recognition responses are modified by the density of neighbouring individuals;
- 6) to identify the consequences of kin recognition for nutrient cycling in the soil and feedbacks between plants and soil biota.

2. MATERIALS AND METHODS

2.1. Plant competitive and kin recognition ability, root spatial distribution (Papers I, II, III)

To examine the variation in competitive and kin recognition ability, and determine root spatial patterns, across a range of grassland species, seeds were collected from seven grassland communities. All seeds were air-dried and stored at 4 °C until the experiments began. We selected twenty-six species as focal species for the interspecific competition experiment across all seven grassland communities (I). We selected one of the seven calcareous grasslands $(58^{\circ}38'31''N)$. 23°30'55"E) and corresponding eight focal species from the competition experiment (I) for the root spatial distribution study (II). Eight plant species for the kin recognition experiment (III) were collected from a floodplain meadow in Estonia (58°25'32"N; 26°30'40"E). The seeds were germinated on moist sand in a greenhouse and transplanted into pots filled with a mixture of soil from a horticultural supplier, sand and limestone powder. We prepared the soil mixtures differently, depending on the study site, trying to match the N content and pH of natural soil at the site of seed origin as closely as possible (Semchenko et al. 2013). Also, natural soil from the study site was added to the mixture to provide plants with "native" soil biota.

In the competition and root spatial distribution experiment (I, II), we planted a focal plant at the centre of each pot and a different number (0, 1, 2, 3, 4, 6 or 8) of conspecific or heterospecific neighbours from a single species in a circle surrounding the focal plant. Each combination was replicated twice (i.e. 28 pots per focal species). In the assessment of species competitive ability (I), only pots with heterospecific neighbours were used (i.e. 14 pots per focal species). In the root spatial distribution study (II), both species monocultures and mixtures were analysed. Pots were placed in a common garden and their position was randomised twice during the experiment.

Plant density and relatedness were used as treatments in the kin recognition experiment (III). We grew focal plants at two densities (2 or 14 plants per pot) together with either seedlings originating from the same mother plant (probably half-siblings) or a mixture of randomly selected seedlings from different mother plants (non-siblings).

Plants were harvested after 11–14 (I), 14 (II) or 10 (III) weeks of growth. In the competitive ability and root spatial distribution studies (I and II), aboveground biomass was removed and dried it at 70 °C for 48 h. In the kin recognition experiment (III), two fully expanded and healthy leaves were selected to measure leaf area, then dried and weighed to calculate specific leaf area (SLA). To provide an estimate of leaf elongation, mean leaf length was calculated using five fully expanded and healthy leaves. Petiole length was used as an estimate of leaf elongation in *Medicago lupulina* and *Trifolium repens*, because these species have horizontally oriented leaf laminae. Plant shoots were oven-dried at 75 °C for 48 h and vegetative parts were weighed separately.

To assess root densities and spatial distributions, soil from each pot was frozen at -18 °C and subsequently sliced horizontally at depths of 5 cm and 10 cm below the soil surface. The surface of the soil was lightly cleared with water to expose root intersections and the defrosted surface was scanned. To estimate root density in the competition experiment (I), the number of root intersections was recorded in 19 sampling plots (Fig. 1). In the spatial root distribution study (II), the location of all visible root intersections within the central area of the scanned image (2/3 of the pot radius), were recorded (Fig. 1). In the heterospecific treatment, examined species had different root colours, allowing the distinction between the roots belonging to focal and neighbouring species. In the conspecific treatment, focal and neighbouring plant roots were not distinguished. In the kin recognition experiment (III), the number of root intersections was recorded in 16 sampling plots distributed across the soil scans in a hexagonal pattern (Fig. 2).

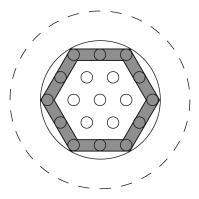


Figure 1. Root intersections visible on the scanned image of soil surface were recorded within 19 sampling plots (each 1 cm²) distributed in a hexagonal pattern across the central area of the pot (I) or all roots were recorded in the central area (II). Horizontal root system spread was calculated as the number of root tips located in the outer hexagon (grey area) divided by the total number of root tips recorded in the outer and inner hexagons. Pot outline is shown with the dashed line (redrawn from Fig. S1 in Paper I).

In the competition experiment (I), the scanned images were used to calculate the horizontal spread of root systems (number of root intersections at the periphery of the pot at 5 cm depth divided by the total number of root intersections at 5 cm soil depth, Fig. 1) and the vertical distribution of the root system (number of root intersections at 5 cm soil depth divided by the total number of focal root intersections recorded at 5 cm and 10 cm soil depth). In the root spatial distribution study (II), the coordinates of each root intersection were recorded using ArcGiS software (version 10.0, ESRI, Aylesbury, UK). In the kin

recognition experiment (III), we calculated root density based on the number of root intersections at 5cm depth.

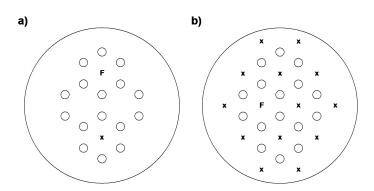


Figure 2. Planting patterns used in a) low density and b) high density treatments. "F" signifies the position of the focal plant and crosses represent positions of neighbour plants. Distance between plants was 10 cm in the low density pots and 5 cm in the high density pots. Circles represent the positions of 16 sampling plots (area 1 cm²) that were used for assessing root density on scanned soil images (redrawn from Fig. S1 in Paper III).

For the competition and root spatial distribution studies (I, II), to measure different root traits, we carefully washed out roots of focal and neighbouring plants from the top 5 cm soil layer and separated them. We selected two representative root axes with associated higher order laterals from each focal plant and its neighbours for morphological analysis. We scanned plant roots and calculated root length, volume, number of root tips and mean root diameter. Scanned roots and the rest of the roots and aboveground biomass were dried 70 °C for 48 h and weighed separately. SRL (ratio of root length and root dry mass), root tissue density (ratio of dry root mass and root volume), and branching frequency (number of root tips per unit of root length) were calculated.

Statistical analysis

In Paper I, to understand how much the focal plant loses in growth with increasing neighbour density, we calculated growth response to competition (GRC) as the slope of the regression between ln-transformed aboveground biomass of the focal plant and neighbour density (Figure 3). GRC was also calculated using root biomass. As root biomass showed very similar results, we used in further analysis slope values based on aboveground biomass. The more negative is the value of GRC, the stronger is the competitive suppression of the focal plant.

To examine how root vertical distribution and morphology were modified in focal species in *response to neighbour density*, linear models were constructed

with root traits as response variables and neighbour density as an explanatory variable. Directional plasticity was calculated as the slope of the linear relationship between neighbour density and ln-transformed root traits. The magnitude of plasticity was calculated as the absolute value of directional plasticity. Linear models were used to examine the role of root trait plasticity in *competitive ability*. Growth response to competition (GRC) was included in the models as the response variable and the plasticity of each trait as explanatory variables.

Values of seven belowground traits were calculated for each focal and neighbour species (mean horizontal spread, ln-transformed root mass, mean root vertical distribution, ln-transformed SRL, root diameter, root tissue density and root branching frequency across all neighbour densities). To estimate the maximum growth potential of these plants under the experimental conditions, root horizontal spread and root biomass were calculated for plants grown in the absence of competition.

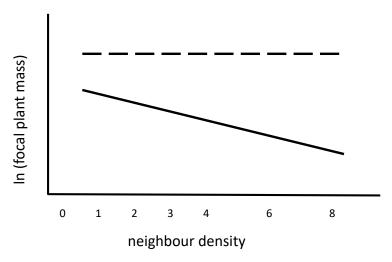


Figure 3. Growth response to competition was calculated as the slope of the regression between ln-transformed aboveground biomass of the focal plant and neighbour density. The more negative is the slope, the stronger is the competitive suppression of the focal plant. The dashed line illustrates no competitive suppression and the solid line illustrates strong competitive suppression.

To examine the effects of focal and neighbouring species' traits on *growth response to competition* (GRC), linear models were used with GRC as a response variable and either a) the mean trait value of the focal species and the mean trait value of the neighbouring species or b) the mean Euclidean distance between the focal and neighbouring species' trait values as explanatory variables. The first model tests the significance of focal and neighbouring species' root traits in explaining competitive suppression of focal plant species. The second model tests whether differences in root traits result in niche

differentiation (less severe competition occurring when there are greater distances between the focal and neighbouring species' trait values). Euclidean distances between the trait values of focal and neighbour species were calculated for each belowground trait separately as well as in a two- to seven-dimensional trait space. Model fit was assessed using Akaike Information Criterion (AIC).

In Paper II, root spatial aggregation was calculated at three spatial scales (t=2 mm, t=1 cm and t=2.85 cm) for each pot and soil depth using the L function:

$$L(t) = \sqrt{\frac{K(t)}{\pi}} - t,$$

where K(t) is the expected number of additional points (represented by root intersections in this study) within a distance t of an arbitrary point within the study area, divided by the overall density of the points and corrected for edge effects; Ripley 1976; Rowlingson & Diggle 1993). The study area was defined as the minimum convex polygon incorporating all root records within a given pot. L functions were calculated using *splancs* package in R (Rowlingson & Diggle 2017).

To assess how the roots of two species in mixture were positioned, we calculated the *bivariate L function* (L_{bv}), where bivariate K function – the expected number of roots belonging to species 1 within a distance t of an arbitrary root belonging to species 2 – is divided by the overall root density of species 1 and corrected for edge effects. The value of the L (t) function is zero if roots of two species are distributed randomly. If the value is negative, then plant roots are segregated and if positive, then roots of one species aggregate towards other species' roots. Only root records in the area where root systems of the two species overlapped was used in calculations. L_{bv} was calculated at three spatial scales (t = 2 mm, t = 1 cm and t = 2.85 cm).

To estimate *home range size* (area, which is occupied by plant roots), two characteristics were calculated: minimum convex polygon range (MCP; the total area where roots are expanded) and the core area (defined as the 50% kernel area based on the bivariate normal kernel method (Worton 1989). Ranges were calculated using package *adehabitatHR* in R (Calenge 2006). In species mixtures, *home range overlap* was described using three parameters: the overlap between focal and neighbour species MCP ranges, core areas and total kernel volumes (the latter expressed as a proportion).

We used *linear mixed models* to estimate the effect of focal species identity (fixed factor eight species), neighbour density (fixed factor, continuous variable) and soil depth (fixed factor, two levels) on root spatial patterns. In all models, pot identity was included as a random factor and response variables were: (a) L function in species monocultures and in mixtures; (b) the differences between the observed L function and expected L function, based on monoculture

data; (c) bivariate L function; (d) MCP range of the focal plant; (e) core area of the focal plant; (f) MCP range overlap; (g) core area overlap; (h) kernel volume overlap between focal and neighbour plants. For a–c, separate models were performed for each spatial scale.

To examine relationships between root spatial patterns and plant traits, we used root trait data from Paper I. Focal species trait means were calculated as predicted values at the medium neighbour density (four neighbours) using a linear model with neighbour density as a continuous predictor and root trait as a response variable. Absolute differences between focal and neighbour trait values were calculated in species mixtures. Pearson's correlations between trait means and L functions at each spatial scale were examined in species monocultures. In the species mixtures, correlations between trait means and range size (MCP and core), and L functions, of the focal plant were calculated. Correlations between absolute trait differences between the two species in the mixture, home range overlap (MCP, core and kernel volume) and bivariate L functions were studied.

In Paper III, linear mixed models were constructed with neighbour density and genetic relatedness as fixed, explanatory factors, the family line of the focal plant as a random factor and plant traits as response variables. To assess sizeindependent changes in morphology and biomass allocation in response to the treatments, inflorescence mass, leaf length, SLA and root density were used as explanatory variables, with dry shoot mass included in the models as a covariate to eliminate plant size effects. All traits were ln-transformed before analysis.

2.2. Plant-soil feedback and nutrient cycling experiment (Paper IV)

To investigate the consequences of kin interactions for root litter decomposition and negative feedback between plants and soil biota, we designed an experiment with two phases: a) soil conditioning phase (to expose the soil to groups of siblings or genetically diverse groups); b) feedback phase (to study the influence of soil legacy on root litter decomposition and plant growth).

a) Soil conditioning phase

Seeds from multiple mother plants of *Deschampsia cespitosa* were collected from a floodplain meadow in Estonia (58°25'32"N; 26°30'40"E). We grew plants as sibling groups (using offspring from a single mother plant) or diverse groups (using offspring of multiple mother plants from the same population). Pots were filled with a mixture of fine sand, soil from a horticultural supplier and natural soil from the study site. In the control treatment, the same soil mixture was used but no seedlings were planted. Pots were placed in a glasshouse, sown with seeds, and three weeks later seedlings were thinned to 15 plants per pot.

After three months of growth, shoots were cut at soil level and soil and roots were homogenised. To test the effects of soil microbes, soil was split into two parts, one part was sterilised by gamma radiation (dose 15KGy) and the other remained unsterilized. Soil from each sibling group was kept separately to maintain genetic relatedness between plants in the conditioning and feedback stages. Roots were separated from the soil, dried and root carbon and nitrogen content determined using a CN elemental analyser (Elementar vario EL cube; Elementar Analysensysteme GmbH, Langenselbold, Germany). Soil pH_{KCl} and N (Kjeldahl method) available P, K and organic matter content were also determined according to methods described in Moore and Chapman (1986).

b) Feedback phase

Seeds from the same mother plants were germinated and six seedlings from each mother plant were transplanted into pots (single plant per pot) using a factorial design, combining three soil conditioning treatments (conditioned by siblings, by a diverse group or control with no plants) and two sterilization treatments (sterilized or unsterilized). Each treatment combination was represented with 10 replicates resulting in 60 pots in total. Conditioned soil included dead roots to allow for root litter decomposition during the feedback stage.

The length of the longest leaf was recorded after two week of growth to estimate initial seedling growth. Plants were harvested after 58 days of growth. Roots were washed out and separated into roots belonging to the focal plants (roots from the focal plants that were attached to the shoots) and dead roots that were left undecomposed in the conditioned soil. An adventitious root branch with all attached higher order branches was selected and scanned. We calculated specific root length (SRL) for all plants using the dry mass of scanned root sample and total root length. Plant material was dried at 70 °C for 48 h and weighed separately. Root samples were analysed for C and N content.

c) Statistical analyses

In the soil conditioning phase, linear fixed effects models were used to assess the effects of conditioning treatment on root C and N content and C:N ratio and also to estimate the effect of soil conditioning and sterilization on soil pH, N, P, K and organic matter content at the end of the conditioning phase.

In the feedback phase, linear mixed models were used to estimate the effects of soil conditioning and sterilization on each of the following response variables: the proportion of root litter remaining undecomposed after 58 days of incubation, seedling length at two weeks, total dry mass, root:shoot biomass ratio, specific root length, C and N content and C:N ratio of focal plant roots and shoots. Data were log-transformed before analysis and mother plant lineage was included in the analyses as a random factor.

To assess the effect of soil biota associated with plants on plant growth and C and N content, the soil feedback index was calculated as $\ln(T_{treat} / T_{control})$, where T_{treat} is the trait mean for plants in each conditioning × sterilization treatment combination (conditioned by siblings or non-siblings, sterile or unsterilized) and $T_{control}$ is the trait mean for plants grown in the corresponding control soil (no plants in the conditioning stage, sterile or unsterilized soil).

In all experiments, roots, leaves and defrosted soil surface were scanned using scanner Epson Perfection V700 (Long Beach, CA, USA), and leaf area and root morphological parameters were measured using scanned images and the program WinRhizo 2008a (Regent Instruments Inc., Quebec, Canada). The program UTHSCSA Image Tool v3.0 was used to measure leaf length. All analyses were performed using R 2.11.1 (R Development Core Team 2010, in III) and R v.3.3.2 (R Core Team, 2016, in I, II, IV). Linear mixed models were fitted with the R package lme4 (Bates et al. 2015).

3. RESULTS

3.1. Traits underlying the ability of plants to supress and tolerate their neighbours

Plant root traits were significantly affected by the density of neighbouring plants, but changes in root traits varied widely between plant species. Some species showed an increase in trait values with increasing neighbour density while other species showed a decrease in values of the same trait. Focal plants were more suppressed by neighbouring plants that had a larger root system (larger root mass and/or wider root system horizontal spread; Table 1 and Fig. 4 c–d). On the other hand, root mass and horizontal spread of the focal plant did not significantly affect the ability of the focal plant to withstand competition from neighbours (Table 1 and Fig. 1 a–b).

Table 1. Summary of the multiple regression models examining the relationship between growth response to competition (response variable) and mean trait values of the focal and neighbour species (explanatory variables). Model coefficients, standard errors and statistical significance (NS – P > 0.01; \$ – P < 0.1; $\ast – P < 0.05$; $\ast \ast – P < 0.01$; $\ast \ast \ast – P < 0.001$) are presented. Negative coefficients mean greater competitive suppression with increasing trait value. Phyl. Signal denotes likelihood ratio test comparing models with and without phylogenetic correlation structure. N – number of species (Paper I).

Trait	Focal's trait	Neighbour's trait	Phyl.signal	Ν
Root mass (g)	-0.02(0.02) NS	-0.06(0.01) ***	NS	22
Horizontal spread	0.001(0.07) NS	-0.22(0.06) **	**	26
Vertical distribution	-0.52(0.16) **	0.06(0.19) NS	NS	18
SRL (cm/mg)	-0.07(0.04) \$	-0.01(0.03) NS	NS	22
Diameter (mm)	0.13(0.08) NS	-0.06(0.07) NS	NS	22
Tissue density (g/cm3)	0.04(0.05) NS	0.12(0.05) *	NS	22
Branching frequency(1/cm)	-0.08(0.03) *	0.08(0.08) NS	NS	22

Species with deeper root systems, lower SRL and less branched roots were better at tolerating interspecific competition (Table 1 and Fig. 5a–b, c–d, i–j), but these traits did not affect the ability of plants to suppress neighbours. Root tissue density, on the other hand, had no significant impact on the competitive response of focal plants but affected the competitive effect of neighbours: root tissue density did not affect the ability of focal plants to withstand competition but neighbouring species with a lower root tissue density had a more suppressive effect on the growth of focal plants. When pot volume and soil N content were included in the model as covariates, the relationship between plant trait values and plant growth response to competition did not change significantly.

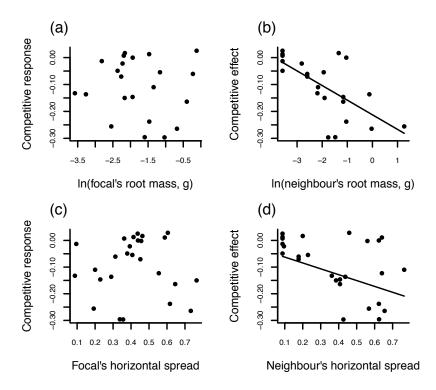


Figure 4. Interspecific relationships between the growth response of focal species to competition and a) root mass of focal species; b) root horizontal spread of focal species; c) root mass of neighbour species; and d) root horizontal spread of neighbour species. The y-axis shows the slope of the relationship between focal plant mass and neighbour density, with more negative values indicating stronger growth suppression by neighbours. Horizontal spread was measured as the proportion of total root tips located at the periphery of the pots at 5cm soil depth. All root traits were measured on plants grown in the absence of competition to estimate their growth potential. Solid lines show regression lines of relationships that were significant at P < 0.05 (Paper I).

Species with deeper root systems, lower SRL and less branched roots were better at tolerating interspecific competition (Table 1 and Fig. 5a–b, c–d, i–j), but these traits did not affect the ability of plants to suppress neighbours. Root tissue density, on the other hand, had no significant impact on the competitive response of focal plants but affected the competitive effect of neighbours. Root tissue density did not affect the ability of focal plants to withstand competition but neighbouring species with a lower root tissue density had a more suppressive effect on the growth of focal plants. When pot volume and soil N content were included in the model as covariates, the relationship between plant trait values and plant growth response to competition did not change significantly.

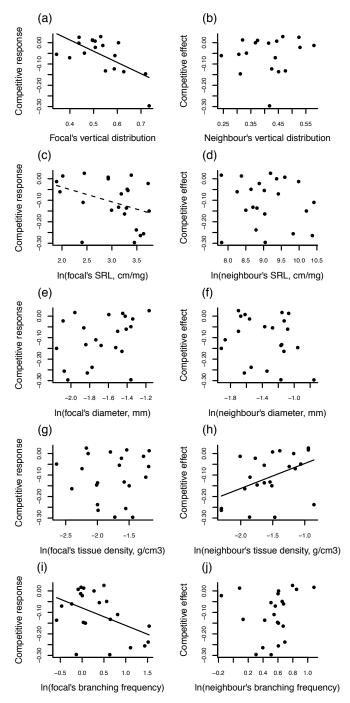


Figure 5. Interspecific relationship between the growth response of focal species to competition and (a–b) root vertical distribution; (c–d) SRL (specific root length); (e–f) diameter; (g–h) tissue density and (i–j) branching frequency. Relationships with trait values of focal and neighbour species are shown in the left-hand and right-hand column, respectively. The y-axis shows the slope of the relationship between focal plant mass and neighbour density, with more negative values indicating stronger growth suppression by neighbours. Root vertical distribution was measured as the proportion of root tips located at 5cm soil depth out of the total located at 5 cm and 10 cm depths. Solid and dashed lines indicate relationships that were significant at P < 0.05 or P < 0.1, respectively (Paper I).

Differences in root vertical distribution significantly affected growth response to competition, but in the opposite direction to that predicted by niche theory: focal species were least supressed by their neighbours when the vertical distributions of focal and neighbours' root systems were more similar (Table 3). Similarly, the relationships between growth response to competition and trait distances were only negative when trait distances were calculated in multidimensional space: competitive suppression was weaker for species pairs with more similar trait combinations (Table 4).

Table 3. Summary of the models examining the relationship between growth response to competition (response variable) and trait distance between the focal and neighbour species (explanatory variable). Model coefficients, standard errors and statistical significance (NS – P > 0.05; * – P < 0.05; ** – P < 0.01; *** – P < 0.001) are presented. Negative coefficients indicate greater competitive suppression with increasing trait distance. Phyl. signal denotes likelihood ratio test comparing models with and without phylogenetic correlation structure. N – number of species (Paper I).

Trait	Trait distance	Phyl. Signal	Ν
Root mass (g)	0.02(0.02) NS	NS	22
Horizontal spread	0.14(0.13) NS	*	26
Vertical distribution	-0.42(0.17) *	NS	18
SRL (cm/mg)	-0.01(0.03) NS	NS	22
Diameter (mm)	-0.07(0.08) NS	NS	22
Tissue density (g/cm3)	0.09(0.05) NS	NS	22
Branching frequency(1/cm)	0.01(0.09) NS	NS	22

Table 4. Summary of the models examining the relationship between growth response to competition and Euclidean distance between trait values of the focal and neighbour species. The distance was calculated based on seven root traits in one- to seven-dimensional space (i.e. 127 models in total). The analysis was performed on 14 focal species for which all of the seven root traits were measured. The best model based on Akaike Information Criterion (AIC) and the models with AIC less than 10 units different from the best fitting model are presented. For each model, the number and list of traits used to calculate the distance and slope of the relationship (negative slope meaning greater competitive suppression in species pairs with more dissimilar trait values) are shown. Hor_spread – horizontal spread; vert_dist – vertical distribution; SRL – specific root length; branch_freq – branching frequency. ** – P < 0.01; *** – P < 0.001 (S3 in Paper I).

No. traits	Trait list	Slope	Р	R ²	AIC
4	Vert_dist, SRL, diameter, branch_freq	-0.124	***	0.73	-41.8
5	Hor_spread, vert_dist, SRL, diameter, branch_freq	-0.127	***	0.72	-41.7
3	SRL, diameter, branch_freq	-0.122	***	0.71	-41.1
4	Hor_spread, vert_dist, SRL, branch_freq	-0.136	***	0.71	-40.9
4	Hor_spread, SRL, diameter, branch_freq	-0.125	***	0.71	-40.9
3	Vert_dist, SRL, branch_freq	-0.129	***	0.7	-40.7
3	Hor_spread, SRL, branch_freq	-0.133	***	0.69	-40.2
2	SRL, branch_freq	-0.126	***	0.69	-40.0
2	Vert_dist, SRL	-0.105	***	0.62	-37.3
3	Vert_dist, SRL, diameter	-0.099	***	0.62	-37.3
3	Hor_spread, vert_dist, SRL	-0.111	***	0.62	-37.3
4	Hor_spread, vert_dist, SRL, diameter	-0.102	***	0.62	-37.2
2	SRL, diameter	-0.097	***	0.61	-36.8
1	SRL	-0.102	**	0.61	-36.8
2	Hor_spread, SRL	-0.109	**	0.6	-36.6
3	Hor_spread, SRL, diameter	-0.101	**	0.6	-36.6
5	Vert_dist, SRL, diameter, tissue_density, branch_freq	-0.119	**	0.55	-34.8
6	Hor_spread, vert_dist, SRL, diameter, tissue_density, branch_freq	-0.121	**	0.54	-34.6
4	SRL, diameter, tissue_density, branch_freq	-0.117	**	0.53	-34.3
5	Hor_spread, SRL, diameter, tissue_density, branch_freq	-0.118	**	0.52	-34.1
4	Vert_dist, SRL, tissue_density, branch_freq	-0.122	**	0.49	-33.1
5	Hor_spread, vert_dist, SRL, tissue_density, branch_freq	-0.124	**	0.48	-32.9
2	Vert_dist, diameter	-0.177	**	0.47	-32.6
3	SRL, tissue_density, branch_freq	-0.119	**	0.47	-32.6
4	Hor_spread, SRL, tissue_density, branch_freq	-0.121	**	0.46	-32.4
3	Hor_spread, vert_dist, diameter	-0.195	**	0.45	-32.1
4	Vert_dist, SRL, diameter, tissue_density	-0.092	**	0.45	-32
5	Hor_spread, vert_dist, SRL, diameter, tissue_density	-0.094	**	0.44	-31.9

3.2. Root spatial distribution

The pattern of root spatial distribution in monocultures was significantly affected by species identity, soil depth and neighbour density (Table 5). At the scale of 2 mm and 1 cm, roots were strongly aggregated (Fig. 6a–d) with the exception of *Lotus coniculatus*, whose roots were randomly distributed. At the largest spatial scale (2.85 cm), most of the plant species showed random root distribution (Fig. 6 e–f); only roots of *Filipendula vulgaris*, *Pimpinella saxifraga* and *Sesleria caerulea* remained still aggregated. Plant root aggregation generally declined with neighbour density (Table 5).

In species mixtures, root spatial aggregation varied among species combinations (Table 5, Fig 7). At the 2 mm spatial scale, roots of *F. vulgaris*, *L. corniculatus* and *P.officinarum* (growing with *S. caeru*lea) were significantly more aggregated than expected based on monocultures, while the mixture of *Pimpinella saxifraga* with *S. caerulea* showed lower root aggregation than expected based on monocultures (Fig 7a–d). With increasing soil depth in mixtures of *F. vulgaris* and *Galium verum* (growing with *S. caerulea*), root aggregation deviated more than would be expected based on monoculture data (Table 5, Fig. 7a–b). At the largest spatial scale, all species showed aggregation levels similar to those expected based on monoculture data, though *V. vulgaris* and *L. corniculatus* tended to aggregate less than expected (Fig. 7e–f).

Root spatial aggregation was negatively correlated with aboveground productivity and positively with root tissue density in species monocultures (Fig 8a–b). Focal plant roots were less aggregated in species mixtures if the focal plant attained high shoot and root biomass and high root density (Fig 8c). Minimum convex polygon (MCP) range overlap was positively related to the absolute difference in root tissue density and negatively related to the absolute difference in root branching frequency between focal and neighbour plants (Fig. 8d–e). Range volume overlap and 50% kernel overlap were positively correlated with the absolute difference between biomass of focal and neighbour plants (Fig. 8f).

	function). Root aggregation patterns were examined at three spatial scales (2 mm, 1 cm, 2.85 cm). F-values and their significance are shown. $\$ P < 0.1$; $* P < 0.05$; $** P < 0.01$; $*** P < 0.001$. df – degrees of freedom. Residual degrees of freedom were 93 for species monoculture models and approximately 73 for species mixture models (based on Kenward-Roger approximations) (Paper II).
Table 5. Results of linear naggregation (L-function) in	function). Root aggregation F-values and their significance are freedom were 93 for species 1 approximations) (Paper II).

		Mon	oculture	Monoculture L-function	ion			L_{obs}	-L _{exp} ir	Lobs-Lexp in mixtures	res			Biv	/ariate I	Bivariate L-function	n	
	df	df 2mm		lcm		2.85	2.85cm	2mm		1 cm		2.850	2.85cm	2mm	1 cm	n	2.85cm	m
Species (S)	7	23.2 ***	* * *	19.1	***	7.8 ***	** *	31.2	***	31.2 *** 21.9	***	2.2 *	*	0.93	0.76	9,	1.1	
Neighbour density (N)	1	28.9 ***	* * *	36.2	* * *	18.4 ***	* * *	1.2		3.9		4.0	*	0.09	0.11	1	1.4	
Depth (D)	-	2.3		9.2	* *	1.6		7.7	* *	4.5	*	0.04		1.6	0.62	2	0.91	
S:N	٢	2.4	*	2.3	*	7.2	* * *	1.0		0.97		1.5		0.52	0.40	0	1.8	$\boldsymbol{\diamond}$
S:D	٢	15.0	* * *	4.8	* * *	3.8	* *	2.4	*	3.7	* *	1.0		2.8	* 3.2	2 **	2.1	*
N:D	-	0.11		2.9	S	13.3 *	* * *	1.1		4.9	*	11.3	* *	1.7	0.21	1	<0.01	
S:N:D	7	2.8	*	1.5		1.3		1.8		1.5		1.3		1.5	2.4	4 *	1.2	

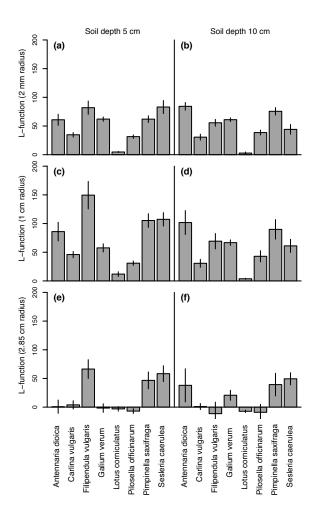


Figure 6. Root spatial aggregation (L-function) in eight species monocultures at two soil depths (5 cm and 10cm) and three spatial scales (2 mm, 1 cm, 2.85 cm). Predicted means \pm SE at the density of four neighbours are shown (Paper II).

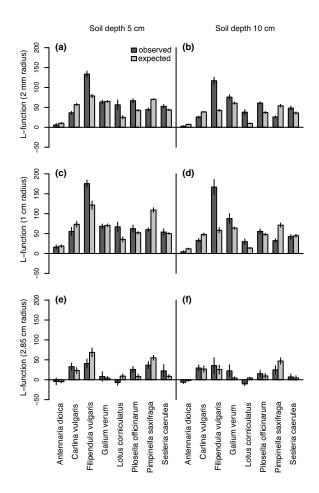


Figure 7. Observed and expected root spatial aggregation (L-function) in eight species mixtures at two soil depths (5 cm and 10cm) and three spatial scales (2mm, 1cm, 2.85cm). Means \pm SE at the density of four neighbours are shown. Expected values were calculated based on root spatial data in monocultures of the two species comprising the mixture. The names of the focal species are shown; see Table 1 for the names of the neighbour species (Paper II).

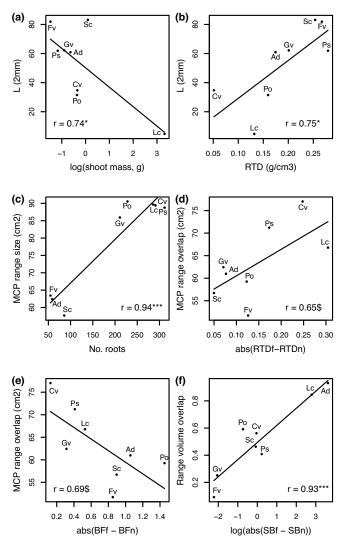


Figure 8. Correlations between root spatial patterns and plant traits. a) Root aggregation at 2mm spatial scale in species monocultures and total pot shoot mass; b) Root aggregation at 2mm spatial scale in species monocultures and root tissue density; c) Minimum convex polygon home range and total number of roots recorded for the focal plant in species mixtures; d) Minimum convex polygon home range overlap and absolute difference in root tissue density between focal plant and neighbours in species mixtures; e) Minimum convex polygon home range overlap and absolute difference in branching frequency between focal plant and neighbours in species mixtures; f) Total kernel volume overlap and absolute difference in shoot mass between focal plant and neighbours in species mixtures. All values represent predicted means at mean neighbour density (four neighbours) at soil depth of 5cm. Focal species names are indicated with initial letters for genus and species names (Table 1). Pearson correlation coefficients and their significance are shown (\$ P < 0.1, * P < 0.05, *** P < 0.001) (Paper II).

3.3. Kin recognition in temperate grassland plant species

Genetic relatedness did not significantly affect plant shoot mass at any plant density for any of the studied plant species. However, marginally significant effects of relatedness were detected in two species: *Deschampsia caespitosa* had 22% greater shoot mass when grown with siblings compared to non-sibling neighbours, whereas *Leontodon hispidus* lost 24% of shoot mass when neighbouring plants were siblings compared to non-sibling neighbours (Table 6).

Table 6. The results of linear mixed models assessing the effects of neighbour density (low or high) and genetic relatedness (siblings or non-siblings) on the phenotype of eight plant species. In analyses of reproductive biomass, leaf elongation, specific leaf area (SLA) and root density, shoot dry mass was included in the models as a covariate. All traits were measured for a single focal plant in each pot, except for root density, which could only be measured at the pot level. For the analysis of root density, the combined shoot mass of all plants in a pot was used as a covariate. Due to the restricted availability of sibling seedlings of *M. lupulina*, only the low density treatments could be created for this species. The family line of the focal individual was included in models as a random factor. Wald chi-squared test statistics and their significance are shown in the table. Degrees of freedom are shown on the species name lines. \$ P < 0.1; ** P < 0.05; ** P < 0.01; *** P < 0.001 (Paper III).

	Sho ma		Infloresc mass		Elonga	tion	SLA		Root de	ensity
	X	2	X ²		X ²		\mathbf{X}^2		X ²	2
Achillea millefolium	1,27		1,7		1,26		1,26		1,26	
Density	32.7	***	< 0.01		6.3	*	2.3		7.8	**
Relatedness	0.1		0.7		2.3		1.2		0.3	
Density × relatedness	0.1		1.3		2.5		< 0.01		1.1	
Biomass			9.8	**	5.5	*	4.1	*	14.1	***
Deschampsia caespitosa	1,27				1,26		1,26		1,26	
Density	115.2	***			6.3	*	6.0	*	4.6	*
Relatedness	3.0	\$			0.04		0.5		0.8	
Density × relatedness	0.04				0.2		1.8		3.5	\$
Biomass					7.2	**	3.8	\$	5.1	*
Leontodon hispidus	1,27		1,24		1,26		1,26		1,26	
Density	32.0	***	3.3	\$	6.0	*	4.4	*	2.5	
Relatedness	3.7	\$	0.9		0.03		< 0.01		0.2	

	Sho ma		Inflorest mas		Elonga	ation	SL	A	Root de	ensity
	X	2	X ²		X ²	:	X^2	2	X ²	:
Density × relatedness	0.6		1.8		0.05		0.02		< 0.01	
Biomass			138.8	***	1.5		0.9		28.3	***
Lychnis flos- cuculi	1,27		1,6		1,26		1,26		1,26	
Density	15.1	***	3.1	\$	17.9	***	0.4		2.0	
Relatedness	0.02		2.2		2.9	\$	1.1		3.1	\$
Density × relatedness	1.0		0.05		1.2		8.9	**	0.03	
Biomass			14.1	***	129.6	***	30.3	***	69.6	***
Medicago lupulina	1,9		1,7		1,8		1,8		1,8	
Relatedness	1.3		0.5		3.0	\$	0.6		0.01	
Biomass			0.2		0.8		1.2		13.5	***
Peucedanum palustre	1,14				1,13		1,13		1,13	
Density	0.8				16.4	***	0.2		1.4	
Relatedness	0.03				2.2		0.5		0.5	
Density × relatedness	1.5				0.4		1.2		3.0	\$
Biomass					78.4	***	3.5	\$	22.3	***
Phleum pratense	1,27		1,12		1,26		1,26		1,26	
Density	33.9	***	3.5	\$	1.6		8.4	**	5.2	*
Relatedness	0.9		1.8		0.4		1.0		< 0.01	
Density × relatedness	0.8		0.1		0.03		0.01		0.08	
Biomass			39.4	***	2.0		12.2	***	10.6	**
Trifolium repens	1,17		1,14		1,15		1,16		1,16	
Density	122.9	***	2.3		2.1		3.7	\$	< 0.01	
Relatedness	0.1		0.1		0.01		8.2	**	0.1	
Density × relatedness	1.4		6.9	**	5.5	*	8.7	**	0.03	
Biomass			9.0	**	< 0.01		13.0	***	9.9	**

Clear differences in plant phenotypes between sibling and non-sibling groups were observed in *Trifolium repens* (Table 6), but these differences were conditional on neighbour density. Plants growing with siblings significantly increased allocation to inflorescence mass and increased their SLA with increasing neighbour density, while plants in non-sibling groups showed little change in these traits (Fig. 9a, c). On the other hand, plants from non-sibling groups increased petiole elongation at high neighbour density – a response absent in plants growing among siblings (Fig. 9b).

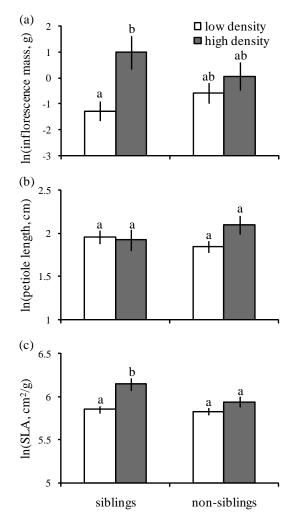


Figure 9. The effects of neighbour density and genetic relatedness on the (a) allocation of biomass to inflorescences, (b) petiole elongation and (c) specific leaf area of *Trifolium repens*. Predicted trait means \pm SE derived from models containing plant shoot mass as a covariate are presented. Therefore, the bars display differences in trait means that could not be attributed to differences in plant shoot size. Different letters indicate significant differences between means (P < 0.05, Tukey's test) (Paper III).

There was a significant interaction between the effects of neighbour relatedness and density on SLA in *Lychnis flos-cuculi*. At low density, plants grown with non-siblings had a significantly larger SLA than plants grown with siblings, while the opposite pattern was observed at high neighbour density (Table 6, Fig. 10).

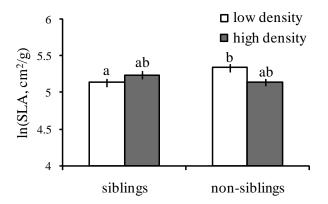


Figure 10. The effects of neighbour density and genetic relatedness on specific leaf area of *Lychnis flos-cuculi*. Predicted trait means \pm SE are presented and are derived from models containing plant shoot mass as a covariate. Therefore, the graph demonstrates differences in trait means that could not be attributed to corresponding differences in plant shoot size. Different letters indicate significant differences between means (P < 0.05, Tukey's test) (Paper III).

3.4. Effects of plant genetic diversity on plant-soil feedback

Both groups of plants (siblings or genetically diverse) produced similar total aboveground biomass by the end of the conditioning stage (mean mass 25.3 g and 24.7 g, respectively; *t*-test P = 0.7). Roots in diverse groups had 28% higher N content compared to sibling groups (Table 7).

Table 7. Root carbon (C) and nitrogen (N) content of *Deschampsia cespitosa* plants grow in either groups of siblings or genetically diverse individuals from the same population. F-values, the significance of the treatment ([§], P < 0.1; *, P < 0.05), raw means and standard errors (in parentheses) are shown (Paper IV).

	Treatment	Siblings	Diverse
С %	$F_{1, 10} = 3.8^{\$}$	45.45 (0.14)	44.77 (0.32)
N %	$F_{1, 10} = 6.0*$	0.57 (0.02)	0.74 (0.06)
C : N	$F_{1, 10} = 8.7*$	80.31 (3.31)	62.76 (4.94)

These differences carried over to the feedback stage of the experiment via litter decomposition and plant N uptake, but were only detectable in the unsterilised soil treatment (Table 8).

Table 8. The effect of soil conditioning (siblings of genetically diverse groups) and soil sterilization of *Deschampsia cespitosa* seedlings growth at 2 week, total plant dry mass and nitrogen (N), root N% and the proportion of litter mass remaining in soil after 8 week of incubation. F-values and their significance are shown: *, P < 0.05; **, P < 0.01; ***, P < 0.001 (Paper IV).

	df	Prop. litter remaining	Root N%	Total N (g)	Seedling length (cm)	Plant mass (g)
Conditioning (C)	1	4.9*	8.4**	1.2	0.1	0.6
Sterilization (S)	1	33.8***	54.0***	49.5***	25.8***	101.6***
$\mathbf{C} \times \mathbf{S}$	1	6.5*	8.9**	13.9***	2.0	0.1
Residuals	27					

Soil sterilisation significantly suppressed litter decomposition and the proportion of root litter remaining in the soil by the end of the feedback stage was not significantly different between plant diversity treatments. When soil was left unsterilised, more litter was decomposed when the soil was conditioned by a more diverse group of plants than by siblings (Table 8, Fig. 11).

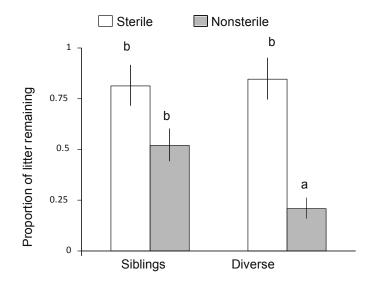
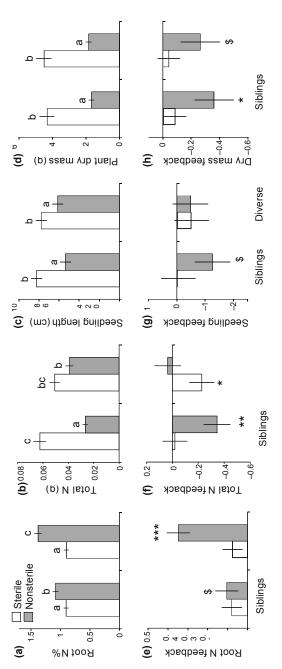


Figure 11. The effect of soil conditioning and sterilization on the proportion of *Deschampsia cespitosa* root litter mass remaining in soil after 8 week of incubation. Soil was conditioned by either siblings or a mixture of genotypes originating from different mother plants from the same population, and was either left unstrerilised (closed bars) or sterilized by gamma radiation before incubation (open bars). Mean \pm SE are shown. Statistical analysis was performed on square-root transformed data. Different letters indicate significant differences between means (P < 0.05, Tukey's test) (Paper IV).

In the unsterilised treatment, plants grown in soil that was conditioned by a genetically diverse group of plants had a significantly higher root N content and total N uptake compared to plants grown in soil conditioned by a group of sibling plants (Fig. 12a).

Plant growth was similar in soil conditioned by different plant groups and soil not conditioned by any plants when the soil was sterilised prior to the feedback stage of the experiment. However, plants grown in unsterilised soil attained significantly lower biomass when grown in soil conditioned by both siblings and diverse plant groups compared to soil that was not previously occupied by any plants (Table 8, Fig. 12h). Therefore, plants experienced a negative plant-soil feedback on plant growth from both soils conditioned by siblings and diverse plant mixtures. However, plant-soil feedback on N uptake was more negative for plants grown in soil previously occupied by siblings than by diverse plant groups (Fig. 12f).



(c) seedling length after 2 week of growth, and (d) plant dry mass after 8 weeks of growth and soil feedback for (e) root N content, (f) total N, (g) seedling length and (h) plant mass of Deschampsia cespitosa in comparison to an unconditioned control treatment. Plants were subjected to soil that was conditioned by either siblings from the same mother plant or a mixture of genotypes originating from different mother plants from the same population. Conditioned soil was either left unsterilized (closed bars) or sterilised by gamma radiation before planting the next generation of seedlings (open bars). For plant mass and N data, statistical analysis was performed on loge-transformed data. Different etters indicate significant differences between means (P<0.05, Tukey's test). Soil feedback was calculated as logeransformed ration of mean root N (e), total N (f) or plant dry mass (g) or as the difference in mean seedling length (h) between conditioned soil and unconditioned control. Means \pm SE are shown. Symbols indicate significant differences Figure 12. The effect of soil conditioning and sterilization on (a) root nitrogen (N) content, (b) total plant N, rom the control P < 0.1; * P<0.05; **, P<0.01; *** P<0.001 (t-test) (Paper IV)

4. DISCUSSION

To be successful members in a community, plants have to be good "fighters", acquiring resources at the expense of their neighbours, and be resilient "sufferers" in order to withstand suppression from neighbouring plants. Having larger plant size and higher growth rates, both above- and belowground, has been considered the most successful strategy in competition (Goldberg & Landa 1991; Goldberg 1996; Keddy et al. 2002; Wang et al. 2010; Herben & Goldberg 2014; Ravenek et al. 2016). In our experiment (I), we found supporting evidence for the importance of size and growth rate in competition. The focal plant suffered more when the neighbouring species had a larger and horizontally wider root system, suggesting that these neighbouring plants had a great competitive effect on the focal plants. Strong competitive effects were also associated with low tissue density, which is known to reflect a plant life history characterised by fast growth, low levels of stress tolerance and short lifespan (Ryser, 1996; Kramer-Walter et al., 2016). Furthermore, the examination of fine-scale root spatial patterns (II) showed that combinations of species with contrasting root tissue densities or plant sizes resulted in most extensive root system overlap, confirming that these traits play an important role in the contest of belowground space. We also found that species characterised by the lowest levels of root spatial aggregation possessed low tissue density and achieved the highest aboveground productivity in monocultures conditions, indicating most efficient space use and nutrient capture. In species mixtures, species with lower levels of root aggregation attained higher above- and belowground biomass and larger home ranges, suggesting competitive superiority of such species (II). These findings demonstrate that the efficiency of root spatial placement plays an important role in determining plant productivity and competitive success and may underlie some of the relationships between plant performance and root system size and tissue density.

While increasing plant size seems to be an efficient way to suppress neighbouring individuals, we found that greater size did not enhance the ability to tolerate competition from neighbours; therefore, fast resource acquisition and growth confer only a partial advantage in competition (I). The other part of competition is tolerance to neighbours' suppression, but the mechanisms behind this ability are still largely unclear (Wang et al. 2010). Moreover, recent theoretical modelling demonstrated that the ability to tolerate competition is far more important in competitive success than the ability to suppress neighbours. Therefore, it is critical to determine which species characteristics confer competitive tolerance (Hart et al. 2018). It has been suggested that root traits could be key to explaining variation in the ability to tolerate competition (Goldberg 1996; Keddy et al. 1998; Belter & Cahill Jr. 2015; Ravenek et al. 2016). In our experiment, we found that species with a deeper and less branched rooting system and lower specific root length were most tolerant to competitors (I). Deeper roots enable access to nutrients from deeper soil layers while reduced

branching and lower specific root length may be associated with higher levels of mycorrhizal colonisation, which may compensates for nutrient shortage in competitive situations and improve nutrient acquisition efficiency (Maherali 2014; Koziol & Bever 2015; Cortois et al. 2016). Using available data on mycorrhizal prevalence among plant species (Hempel et al. 2013), we found support for this association as plant species with less branched root systems in our study are generally more colonised by mycorrhizal fungi. We also found that species with different branching frequencies exhibited reduced root system overlap (II). This suggests that traits contributing to competitive tolerance may also reduce the intensity of direct resource competition and may affect the efficiency of resource uptake.

Root spatial mapping showed that plant roots of most species were strongly aggregated at fine and intermediate spatial scales (II), likely reflecting constraints on root architecture. Contrary to modelling studies, which predict that large root systems should be less efficient in root spatial positioning (Berntson 1994; Pagès 2011), we found that interspecific variation in levels of aggregation could not be explained by overall root system size (II). Variation among species may be related to root branching angles and frequencies such as the continuum between herringbone and dichotomous root architectures (Fitter et al. 1991; Ge et al. 2000; Lynch & Brown 2001; Dunbabin et al. 2004). We found that root aggregation declined with increasing spatial scale, suggesting that plant root systems are less developmentally constrained and able to occupy available space evenly at larger spatial scales. Root spatial aggregation patterns changed when species were grown in mixtures. Three species out of eight intensified root aggregation in species mixtures compared to monocultures. This kind of change is contrary to the expectations which predict complementary space use (Berendse 1982; Postma & Lynch 2012; Hoekstra et al. 2015). Even though overall root aggregation increased, roots belonging to different species were positioning randomly with respect to each other in the area of species overlap. Such pattern could occur if plants detected the presence of heterospecific competitors but root aggregation response was triggered systematically across the whole root system instead of being constrained to the vicinity of heterospecific roots. This behaviour is contrary to what could be expected if root spatial distribution were optimised for resource uptake, which would result in ideal free distribution within and between species. Conversely, if plants engaged in the tragedy of commons and maximised individual fitness, root overproduction in the area of species overlap should have been observed (O'Brien et al. 2007; McNickle & Brown 2014). Increased aggregation across the whole root system may be a strategy to consolidate occupied space and prevent further intrusion by heterospecific roots. We also found that focal plant minimum convex polygon (MCP) ranges declined with increasing neighbour density, while core areas remained stable. This also suggests that plants held on to their core foraging areas and ceded space at the limits of their ranges with increasing competitive pressure, rather than engaged in competitive contest of space in the presence of neighbours.

Plants have to compete with neighbours of different identities and can benefit from different behavioural strategies depending on neighbour identity. In addition to encountering and responding to neighbours belonging to different species (I and II), plants also experience variation in the genetic composition of conspecific neighbours. It has been shown that some species exhibit kin recognition and modify their growth and morphology when grown with siblings versus non-siblings (Dudley & File 2007; Murphy & Dudley 2009; Biedrzycki et al. 2010; Bhatt et al. 2011; Biernaskie 2011). However, it remains unclear how common such ability is among plant species. We tested eight common temperate grassland plant species with different growth forms and reproduction strategies for the ability to modify their morphology and biomass allocation in response to growing among siblings or non-siblings (III). We found that only one species, Trifolium repens, exhibited significant differences in multiple measured traits in response to the genetic relatedness of neighbouring plants. When growing with siblings, T. repens increased biomass allocation to inflorescence production at high neighbour density; at lower levels of competition, this reaction was absent. Increased flowering in response to competition with siblings has been detected before (Biernaskie 2011). This reaction may also be related to growth form, as previous studies have shown that clonal plants may respond to unfavourable conditions (e.g. low light conditions) by increasing the investment into flowering (Watson 1984; Geber et al. 1992; Newton et al. 1992). This investment into flowering could be construed as an attempt to escape the inhospitable area and provide offspring with a chance to grow in better conditions. Furthermore, competitive organs are expensive to grow – it may be more economical to be cooperative rather than selfish by reducing competition between neighbours (Gersani et al. 2001). The more cooperative behaviour towards siblings is also supported in our study by the observation that plants increased specific leaf area (SLA) in high-density conditions with sibling neighbours, accompanied by no changes in petiole elongation. On the contrary, when plants were grown with unrelated neighbours, we observed enhanced petiole elongation and only a slight increase in SLA. Increased SLA improves plants' shade tolerance and allows for more efficient light capture (Ballaré et al. 1994; Griffith & Sultan 2005), while elongated petioles are usually the result of competition for light and a strategy to overtop surrounding plants (Schmitt et al. 1995; Leeflang et al. 1998; Weijschedé et al. 2006).

As kin recognition may not be a very common phenomenon in plant communities, the choice of studied species may significantly affect research findings. Due to the inherent difficulty of publishing negative results and the tendency to use only a single focal species (Dudley & File 2007; Murphy & Dudley 2009; Biedrzycki et al. 2010; Bhatt et al. 2011; Biernaskie 2011), data on kin recognition may be biased, which is why it is very difficult to generalise how widely kin recognition in plants is spread. Moreover, morphological changes in response to competition may only occur in certain environmental setting, such as high neighbour density (Willson et al. 1987; Escarre et al. 1994; Donohue 2004), while many studies restrict experiments to a single environmental context. Our study included multiple common species and manipulations with different plant densities to address previous shortcoming in experimental design. Our findings demonstrate clear density-dependence in kin recognition responses and suggest that kin recognition may not be widespread among temperate grassland plants.

The factors that favour the evolution of kin recognition remain unknown, but preliminary data from research on interspecific competition suggests that the frequencies of interactions with different neighbours may be a key factor. In previous studies, we found that plant competitive ability is strongly influenced by the frequency of encountering conspesific or heterospecific neighbours in the field (Semchenko et al. 2013) and that plants are capable of responding differentially to conspecific and heterospecific neighbouring plants only when plant populations are exposed to heterogeneous neighbourhoods where both neighbour types are encountered at similar frequencies (Abakumova et al. 2016). These findings are in line with theoretical predictions that two types of responses will evolve only in species that in nature encounter both kinds of neighbour at similar frequencies (Moran 1992). If a plant species encounters predominantly only one type of neighbours, then a fixed behavioural strategy most compatible with that neighbour type will be favoured (Alpert & Simms 2002; Givnish 2002). The probability of plants meeting kin depends on species' life-history traits, especially offspring dispersal (Lovett-Doust 1981; Cheplick 1992). Our field measurements showed that the nearest neighbours of T. repens often belonged to the same species (44% of the time) and it is often the result of clonal propagation. Therefore, we may suggest that it may be beneficial for this species to avoid competition with the same clone and kin recognition ability that we observed in our study is the result of frequent interactions with ramets of the same clone and other conspecifics. Interestingly, *Deschampsia cespitosa* did not show any changes in the measured traits in response to growing with siblings or non-siblings but plants grew bigger in sibling than non-sibling groups (22 % greater shoot mass). The field survey showed that D. cespitosa encountered conspecific neighbours 95% of the time, which may frequently correspond to kin interactions. While this study did not provide evidence for kin recognition for this species, differential responses to neighbour relatedness were subsequently described to operate belowground (Semchenko et al. 2014).

As demonstrated by our previous experiments (I, III) and other studies (Mahall & Callaway 1992; Semchenko et al. 2007a; Murphy & Dudley 2007; Biedrzycki et al. 2010; Abakumova et al. 2016), plants have the capability to recognise their neighbouring species or even kin and change their above- and belowground traits in response to neighbour identity. Such changes in plant morphology may also reflect changes in tissue chemical composition and affect litter quality, decomposition rates and nutrient cycling (Genung et al. 2013). In our next experiment (IV) with *D. cespitosa*, we looked for evidence whether phenotypic plasticity in response to the identity of neighbouring plants can trigger changes in root chemical properties, thus affecting nutrient cycling and plant-soil interactions. Indeed, we found changes in litter quality depending on

the identity of neighbours. If plants were grown among genetically diverse individuals, they produced roots with higher N content compared to plants grown with kin. This N-rich litter decomposed faster and led to higher N uptake by the next generation of seedlings, but only in unsterilized soil treatment. This finding indicates that extra N uptake by the next generation was facilitated by soil biotic activity (litter decomposers). The population of *D. cespitosa* that we studied came from a species-poor, productive grassland where this species strongly dominates and frequently interacts with conspecific neighbours (III). It is therefore possible that genetic diversity of such species can play an important role in ecosystem functioning, with genetically diverse stands of *D. cespitosa* not only increasing litter quality but also supporting a more diverse and metabolically active soil biotic community.

Besides faster nutrient cycling in genetically diverse plant communities, higher genetic diversity of a plant population can also lower natural enemy spread and has been shown to result in lower levels of damage by aboveground enemies (Zhu et al. 2000; Tooker & Frank 2012; Barton et al. 2015). Therefore, if closely related plants grow together, pathogens are expected to accumulate faster and cause greater damage (Luo et al. 2016). In our study (IV), the growth of plants in soil previously inhabited by either genetically closely related or diverse neighbours were supressed compared to the control group grown in soil that was not occupied by any plants during the conditioning stage. In sterilized soil conditions, plant growth was no longer suppressed, suggesting that the negative feedback was caused by soil biota such as pathogenic fungi (Schnitzer et al. 2011; Maron et al. 2011). Therefore, even though there was a positive effect of litter decomposers on plant nutrition, other soil organisms seemingly prevented plants from achieving greater biomass. Contrary to predictions, we observed equally negative effects of soil pathogens on plant growth in soils conditioned by siblings and genetically diverse plants. These findings may be explained by more conservative root traits in sibling groups. Plants in sibling groups had roots with a higher C : N ratio (IV) and lower specific root length (Semchenko et al. 2014) compared to the diverse groups. Such root characteristics have been shown to confer longer lifespan and be less vulnerable to pathogens (Herms & Mattson 1992; Tjoelker et al. 2005; Reich 2014; Lemmermeyer et al. 2015). Therefore, it is possible that kin recognition triggered investment into root longevity and better defence against pathogens, which negated the disadvantage of growing in low diversity groups.

The studies presented in this thesis contribute to the growing body of evidence that plants have evolved diverse behavioural strategies of interacting with competitors (Semchenko et al. 2007a; Semchenko et al. 2010; Valverde-Barrantes et al. 2013; Belter & Cahill Jr. 2015). Species may possess equivalent competitive ability via different trait combinations, which could provide a mechanism for species co-existence. However, additional processes and trade-offs have to operate to prevent the evolution of a perfect competitor with optimal values in all traits. We found little evidence for niche differentiation based on trait differences either between species or between genotypes within

species (MacArthur & Levins 1967; Silvertown 2004). Instead we found that competitive suppression was weaker for species with more similar root trait combinations. Within species, competition among closely related genotypes should be more intense than competition between genetically diverse neighbours due to greater niche overlap, resulting in lower productivity in closely related neighbourhoods. No significant differences in productivity were detected in our study. However, we found that plants adopted different phenotypes when growing in closely related or genetically diverse neighbourhoods. Our results also suggest that there might be a trade-off between fast resource acquisition and resistance to natural enemies and that genetically diverse neighbourhoods favour resource-acquisitive phenotype while low genotypic diversity favours tissue conservation over fast resource acquisition. Such intraspecific variation in plant traits has significant consequences for litter quality and nutrient cycling and may play an important role in ecosystems characterised by low species richness.

CONCLUSIONS

The studies presented in this thesis explored which belowground traits contribute to the ability of plants to suppress and tolerate their competitors, how neighbour identity and density affect plant root spatial distribution and how genetic relatedness between competing plants modifies plant traits and nutrient cycling. Experimental assessment of competitive ability across 26 common grassland species confirmed observations of previous studies that plant competitive ability is higher in species with larger size. We found that traits enabling fast and extensive soil space occupation were strongly related to competitive effect: plants with higher root biomass, more horizontally spread roots and lower tissue density were better at suppressing their neighbours. We did not find any significant connection between these traits and plants' ability to tolerate competition from their neighbours. On the other hand, traits that were unrelated to root system size, such as a deeper root system, lower specific root length and less branched roots, were related to greater ability to withstand competition from neighbouring plants (competitive response). However, these traits did not affect the ability to suppress competitors, indicating that different sets of traits contributed to competitive effect and response ability. When searching for the best model to describe competitive outcome, we found that the set of best predictors included root morphological traits, rather than root system size. We also found that differences in belowground traits did not contribute to niche differentiation and plant species co-existence. On the contrary, competitive suppression was weaker for species with more similar trait combinations.

In the second study, we mapped root spatial distribution of eight grassland species and described plant foraging and home range behaviour with approaches previously used to describe animal behaviour. We observed a wide range of root aggregation intensities and home range behaviours. Species with higher aboveground productivity and traits associated with fast growth were characterised by more uniform placement of roots in soil, indicating more efficient space use and resource capture. With increasing plant density, soil exploration efficiency was enhanced, suggesting that plant mortality and resulting plant density may significantly affect the efficiency of nutrient uptake at the plant community level. Plant root systems overlapped extensively in species mixtures and roots belonging to different species distributed randomly with respect to each other, demonstrating a lack of territoriality in examined grassland species.

In the third experiment, the ability to recognise kin was examined in arrange of temperate grassland plant species. Results from this experiment suggest that kin recognition may not be very widespread, as only one species of eight, *Trifolium repens*, exhibited recognition of kin as indicated by changes in plant morphology and biomass allocation in response to neighbour relatedness. When *T. repens* was grown in groups of siblings, plants exhibited responses indicative of avoiding competition with neighbours: plants enhanced light capture efficiency by increasing specific leaf area and allocated more resources into inflorescence mass at the expense of vegetative biomass when grown among siblings. On the contrary, if individuals of *T. repens* were grown next to genetically diverse neighbours, they invested in enhanced petiole elongation, which is known as a behaviour aimed at overtopping neighbouring individuals. Notably, differences in plant behaviour among kin and non-kin groups were only detectable when observing plants at a range of neighbour densities.

The last experiment explored the consequences of kin recognition for soil processes and feedback between plants and soil biota. We found that plants produced roots with higher nitrogen content when grown in genetically diverse neighbourhoods compared with groups containing only siblings. Such roots decomposed faster and led to higher N uptake by the next generation of seedlings, indicating faster nutrient cycling in genetically diverse neighbourhoods. Contrary to our predictions, low genetic diversity among plants did not cause faster spread and damage from soil pathogens, suggesting that plants may preclude pathogen spread by kin recognition responses that make tissues less susceptible to attack by natural enemies.

Collectively, these findings indicate that competitive outcomes may be best predicted by differences in traits related to the ability to tolerate competition, rather than size-related traits associated with the ability to suppress neighbours. In addition to widely measured size and morphological traits, plant species vary widely in their root spatial placement and the degree of root system overlap in species mixtures, with low levels of fine-scale root aggregation conferring higher productivity and contributing to competitive success. Plant competitive interactions also vary within species. Though not very common among grassland species, kin recognition may significantly modify plant morphology and litter quality, with significant consequences for interactions with soil pathogens and decomposers. Kin recognition may play an important role in species-poor communities, where responses to genetic relatedness in the dominant species may significantly alter ecosystem processes.

SUMMARY IN ESTONIAN

Taimedevaheline konkurents ja selle seosed taimetunnuste ja mullaprotsessidega

Paikse eluviisi tõttu ei ole taimedel võimalik valida, kes on nende naabriteks – kas liigikaaslased (geneetiliselt lähedased või kauged isendid) või teise liigi esindajad. Kuna kõik taimed vajavad kasvamiseks samu ressursse, oleks taimedel konkurentsi tingimustes otstarbekas suurendada eelkõige just ressursside hankimise võimet. Selleks, et olla edukas ning konkurentsis teiste taimedega vastu pidada, peavad taimeisendid olema head "võitlejad", et naabreid võima-likult palju alla suruda ning võimalikult palju ja kiiresti ressursse endale haarata. Teisalt on taimedel vaja olla ka head "kannatajad", et naabertaimede poolt tekitatud survele võimalikult hästi vastu pidada.

Üheks käesoleva doktoritöö eesmärgiks oli välja selgitada, millised juurte tunnused aitavad taimedel konkurente alla suruda ning millised tunnused võimaldavad konkurentsile võimalikult edukalt vastu seista. Selleks viisime läbi potikatse, kus kasvatasime fokaaltaimedena 26 erinevat parasvöötme rohttaime liiki, millele lisasime erineva tihedusega naabertaimi. Katse tulemusel selgus, et uuritavad taimeliigid kaotasid oma kasvus kõige rohkem kui nende naabertaimedel oli suurem ja horisontaalselt laiem juurestik. Samuti leidsime, et liikidel, millel on suurem konkurente alla suruv mõju, on madalam juurekoe tihedus, mida on seostatud kiire kasvuga. Teisisõnu taimede kasvustrateegia, mis võimaldab rohkem mullaressursse kiiresti endale haarata, andis konkurentide allasurumisel kindla eelise.

Ehkki taimede suurusel on ilmne mõju konkurentide allasurumisel, leidsime oma töös, et suurem juurestik ei tõsta taimede võimekust konkurentsi negatiivsele mõjule vastu seismisel. Konkurentsi suhtes tolerantsemateks osutusid hoopis sügavama ja vähem harunenud juurestikuga ning väiksema juure eripinnaga taimeliigid. Sügavam juurestik aitab taimedel toitaineid kätte saada ka sügavamatest mullakihtidest, kus konkurents on eeldatavasti nõrgem. Vähem harunenud juured ning väiksem juure eripind aga võivad olla seotud hoopis mükoriisaga, mille abil saavad taimed kergemini mullast kätte vajalikud toitained ja vee ning saavad endale seetõttu lubada väiksemat juurte adsorbeerivat pinda. Võrreldes neid liike varem avaldatud andmetega leidsime, et katses konkurentsi paremini taluvad taimeliigid on tugevamalt mükoriissed. Kokkuvõtlikult võib meie katse tulemuste põhjal öelda, et juurestiku suurus määrab taimede võime naabreid alla suruda, kuid vastupanuvõime konkurentsile on seotud juurte morfoloogiliste tunnustega ja juuresüsteemi sügavusega. Kõiki tunnuseid koos vaadates, olid konkurentsitulemuse parimateks ennustajateks just konkurentsi tolereerimisega seotud tunnused, mitte taimede suurus.

Taime juurestik on kompleksne süsteem, kus juurte kogupikkus võib ulatuda kilomeetriteni ja samaaegselt kasvavate juuretippude arv tuhandeteni. Juurte ruumiline paigutus mullas määrab toitainete omastamise efektiivsust ja konku-

rentsitingimustes toime tulekut. Taimede juurte ruumilise jaotuse mõõtmiseks ja kirjeldamiseks puuduvad aga seni kergesti kasutatavad meetodid. Järgmises katses kasutasime taimede juurte käitumise mõõtmiseks taimeökoloogias uudset metoodikat, mis on eelnevalt kasutust leidnud loomaökoloogias uurimaks loomade toitumist ning territoriaalselt käitumist. Eksperimendis kasvatasime kaheksat parasvöötme rohttaime liiki erinevatel tihedustel nii samast liigist naabritega kui ka teisest liigist naabritega. Registreerides iga juure ruumilst asukohta pottides (kahel sügavusel) saime põhjaliku informatsiooni juurte horisontaalsest paigutusest mullas. Saadud andmetega saime kirjeldada kuivõrd efektiivselt juured hõivavad mullaruumi, kui suur on taime kodupiirkond ja mis juhtub kui eri liikide kodupiirkonnad kattuvad. Leidsime erinevaid käitumismustreid nii juurte paigutuse kui ka kodupiirkonna suuruse osas. Selgus, et suurema maapealse biomassi ja kiiremat kasvu peegeldavate tunnustega taimeliikide juuri iseloomustab ühtlasem ja seega toitainete omastamiseks efektiivsem juurte paigutus. Ühtlasem juurte jaotus mullas andis eelise ka konkurentsis teiste liikidega. Taimede kasvutiheduse kasvades muutus juurte jaotus mullas ühtlasemaks, mis loodusesse ülekantuna osutab taimede suremuse ja kasvutiheduse olulisele rollile koosluse võimes toitaineid efektiivselt mullast omastada. Koos teisest liigist naabritega kasvades kattusid taimede juurestikud suurel määral ja juured kippusid ruumis kuhjuma võrreldes ühe liigi monokultuuridega. Selle põhjal võib järeldada, et uuritud taimeliigid ei näidanud territoriaalset käitumist tõrjudes konkurente oma kodupiirkonnast. Samas kaitsesid mitmed taimeliigid ressursse väiksemal skaalal kuhjates oma juuri kui naabruses esines teise liigi juuri.

Lisaks liikidevahelisele konkurentsile kogevad taimed olelusvõitlust ka samast liigist konkurentidega, mis võivad olla mõnel juhul geneetiliselt lähisugulased ning teinekord mitte. Pole veel selge, kas liigikaaslase geneetiline sugulus muudab taimede käitumist ja kui levinud selline võime on. Et saada selgust, kui levinud on parasvöötme rohttaimede seas võime eristada naabrite hulgast geneetiliselt lähedasi isendeid ning kuidas muudavad taimed vastusena naabri identiteedile oma morfoloogiat, viisime läbi potikatse, kus kasvatasime erinevatel konkurentsitasemetel kaheksat liiki taimi koos kas samalt emataimelt või teistelt samas populatsioonis kasvavatelt taimedelt pärit isenditega. Vaid üks liik kaheksast näitas selget sugulaste äratundmist ning muutusi morfoloogias. Kasvades koos geneetiliselt lähedaste naabritega, investeeris valge ristik (Trifolium repens) ressursse rohkem õitesse, kuid seda vaid suure naabrite tiheduse juures. Investeerimine õitesse ja seeläbi suuremasse seemneproduktsiooni võiks olla märk soovist kaugemale levida ning mitte tekitada konkurentsi sugulaste vahel ega raisata ressursse kulukatele konkurentsetele organitele. Seda kinnitas ka tõik, et geneetiliselt kaugete naabritega koos kasvades olid valge ristiku leherootsud pikemad viidates agressiivsele naabertaimede varjutamisele. Samas sugulastega kasvades suurendasid taimed lehe eripinda, mis tõstab taime varjutaluvust. Ka lehe morfoloogilised muutused ilmnesid vaid tiheda konkurentsi tingimustes.

Kokkuvõtlikult võib katse põhjal arvata, et valge ristik käitub sugulastega koos kasvades kooperatiivselt, püüdes vähendada otsest konkurentsi ning investeerida kaugemale levimisse, kuid koos mittesugulastega kasvades panustavad taimed pigem ressursside haaramisse. Kuna meie katses näitas selgeid muutusi morfoloogias vaid üks liik, võib ka järeldada, et sugulaste äratundmine ei pruugi olla taimekooslustes väga tavaline nähtus. Kuna aga negatiivseid tulemusi on väga raske publitseerida ning korraga uuritakse sageli vaid ühte taimeliiki, on üldistuste tegemine varasemate uuringute põhjal kallutatud. Seda enam, et meie katsest selgus, et muutused võivad ilmneda vaid tugeva konkurentsi tingimustes. Seega on määrava tähtsusega, mis taimeliiki ja milliseid tunnuseid parasjagu uuritakse ning kui suurt konkurentsi pakuvad naabertaimed.

Sugulaste äratundmisel toimuvad muutused taimede morfoloogias võivad kaasa tuua ka muutusi taimekudede koostises, mõjutades seeläbi ka varise kvaliteeti ja kõdunemise kiirust ning muutes toitainete ringlust mullas. Kolmandas katses küsisime, kuidas mõjutab taime liigisisene geneetiline mitmekesisus ning sugulaste äratundmine juurevarise keemilist koostist ja lagunemist ning milline mõju on sellel taimede ja mullaorganismide interaktsioonidele. Uuritavaks taimeliigiks valisime luht-kastevarre (Deschampsia cespitosa), mis varasemalt läbi viidud juureeritiste katses näitas sugulaste eristamise võimet. Selgus, et kui luhtkastevars kasvas koos geneetiliselt mitmekesiste naabritega, oli fokaaltaimede juurtes kõrgem lämmastikutase ja ka juurevaris oli madalama süsiniku ja lämmastiku suhtega võrreldes taimedega, mis kasvasid koos geneetiliselt lähedaste sugulastega. Võib eeldada, et geneetiliselt mitmekesises koosluses kasvades pakuvad taimejuured mikroobsetele lagundajatele mitmekesisemat substraati ja naabrite äratundmise tulemusena ka morfoloogialt ja keemiliselt koostiselt kergemini kättesaadavamat energia allikat. Me leidsime, et lämmastikurikas juurevaris kõdunes mullas kiiremini, mis parandas lämmastiku ringlust ja kättesaadavust järgmisele taimede põlvkonnale. Kuna luht-kastevarre seemned korjasime liigivaeselt rohumaalt, kus liik on ise domineeriv ning koosluses on naabrid tihtipeale sama liigi esindajad, siis saadud tulemustest võiks järeldada, et toitainete ringlust ökosüsteemis mõjutab oluliselt mitte ainult taimede liigirikkus, vaid ka liigisisene geeneetiline mitmekesisus.

Käesolevas doktoritöös läbiviidud katsete tulemuste põhjal võib järeldada, et taimede konkurentsis ja liikide kooseksisteerimises võib olla kriitiliseks just konkurentsi tolereerimine, mitte naabrite allasurumine. Kasutades uut lähenemist taimejuurte ruumilise paigutuse uurimiseks, avasime uusi aspekte taimede käitumise mitmekesisusest ja strateegiatest. Samuti leidsime, et sugulaste äratundmine ei pruugi parasvöötme rohumaa taimeliikide hulgas olla väga levinud ning võib suuresti sõltuda taimede looduslike naabrite kohtumissagedusest. Siiski võib sugulaste äratundmine osutuda oluliseks liigivaestes kooslustes, kus dominantse liigi geneetiline varieeruvus võib mõjutada varise keemilist koostist ja mitmekesisust ning seeläbi mullas toimuvat aineringlust.

REFERENCES

- Aarssen, L.W., & Turkington, R. 1985. Biotic specialization between neightbouring genotypes in Lolium perenne and Trifolium repens from a permanent pasture. *Journal of Ecology* 73: 605–614.
- Abakumova, M., Zobel, K., Lepik, A., & Semchenko, M. 2016. Plasticity in plant functional traits is shaped by variability in neighbourhood species composition. *New phytologist* 211: 455–463.
- Alpert, P., & Simms, E.L. 2002. The relative advantages of plasticity and fixity in different environments: when is it good for a plant to adjust? *Evolutionary Ecology* 16: 285–297.
- Anten, N. 2002. Evolutionarily stable leaf area production in plant populations. *Journal of Theoretical Biology* 217: 15–32.
- Aschehoug, E.T., Brooker, R., Atwater, D.Z., Maron, J.L., & Callaway, R.M. 2016. The Mechanisms and Consequences of Interspecific Competition Among Plants. *Annual Review of Ecology, Evolution, and Systematics* 47: 263–281.
- Ballaré, C.L., Scopel, a L., Jordan, E.T., & Vierstra, R.D. 1994. Signaling among neighboring plants and the development of size inequalities in plant populations. *Proceedings of the National Academy of Sciences of the United States of America* 91: 10094–10108.
- Barton, K.E., Valkama, E., Vehvilainen, H., Ruohomaki, K., Knight, T.M., & Koricheva, J. 2015. Additive and non-additive effects of birch genotypic diversity on arthropod herbivory in a long-term field experiment. *Oikos* 124: 697–706.
- Bates, D., M\u00e4chler, M., Bolker, B.M., & Walker, S.C. 2015. Fitting linear mixed-effects models using lme4. *Journal of Statistical Software* 67: 1–48.
- de Bello, F., Lavorel, S., Díaz, S., Harrington, R., Cornelissen, J.H.C., Bardgett, R.D., Berg, M.P., Cipriotti, P., Feld, C.K., Hering, D., da Silva, P.M., Potts, S.G., Sandin, L., Sousa, J.P., Storkey, J., Wardle, D.A., & Harrison, P.A. 2010. Towards an assessment of multiple ecosystem processes and services via functional traits. *Biodiversity and Conservation* 19: 2873–2893.
- Belter, P.R., & Cahill Jr., J.F. 2015. Disentangling root system responses to neighbours: identification of novel root behavioural strategies. *AoB Plants* 7: plv059.
- Bennett, J.A., Riibak, K., Tamme, R., Lewis, R.J., & Partel, M. 2016. The reciprocal relationship between competition and intraspecific trait variation. *Journal of Ecology* 104: 1410–1420.
- Berendse, F. 1982. Competition between Plant Populations with Different Rooting Depths. III. Field Experiments. *Oecologia* 53: 50–55.
- Berntson, G.M. 1994. Modelling root architecture: are there tradeoffs between efficiency and potential of resource acquisition? *New phytologist* 127: 483–493.
- Bhatt, M. V, Khandelwal, A., & Dudley, S. a. 2011. Kin recognition, not competitive interactions, predicts root allocation in young Cakile edentula seedling pairs. *The New phytologist* 189: 1135–1142.
- Biedrzycki, M.L., Jilany, T. a, Dudley, S. a, & Bais, H.P. 2010. Root exudates mediate kin recognition in plants. *Communicative & integrative biology* 3: 28–35.
- Biernaskie, J.M. 2011. Evidence for competition and cooperation among climbing plants. *Proceedings. Biological sciences / The Royal Society* 278: 1989–1996.
- Booth, R.E., & Grime, J.P. 2003. Effects of genetic impoverishment on plant community diversity. *Journal of Ecology* 91: 721–730.

- Bray, S.R., Kitajima, K., & Mack, M.C. 2012. Temporal dynamics of microbial communities on decomposing leaf litter of 10 plant species in relation to decomposition rate. *Soil Biology and Biochemistry* 49: 30–37.
- Cahill, J.F., & Casper, B.B. 2000. Investigating the relationship between neighbor root biomass and belowground competition: Field evidence for symmetric competition belowground. *Oikos* 90: 311–320.
- Cahill Jr, J.F., Kembel, S.W., & Gustafson, D.J. 2005. Differential genetic influences on competitive effect and response in Arabidopsis thaliana. *Journal of Ecology* 93: 958–967.
- Casper, B.B., & Jackson, R.B. 1997. Plant competition underground. Annual Review of Ecology and Systematics 28: 545–570.
- Cheplick, G.P. 1992. Sibling Competition in Plants. *The Journal of Ecology* 80: 567–575.
- Cheplick, G.P., & Kane, K.H. 2004. Genetic Relatedness and Competition in Triplasis purpurea (Poaceae): Resource Partitioning or Kin Selection? *International Journal of Plant Sciences* 165: 623–630.
- Chesson, P. 2000. Mechanisms of maintenance of species diversity. *Annual review of ecology and systematics* 31: 343–366.
- Cong, W.-F., van Ruijven, J., Mommer, L., De Deyn, G.B., Berendse, F., & Hoffland, E. 2014. Plant species richness promotes soil carbon and nitrogen stocks in grasslands without legumes. *Journal of Ecology* 102: 1163–1170.
- Cortois, R., Schroeder-Georgi, T., Weigelt, A., van der Putten, W.H., & De Deyn, G.B. 2016. Plant-soil feedbacks: role of plant functional group and plant traits. *Journal of Ecology* 104: 1608–1617.
- Crutsinger, G.M., Collins, M.D., Fordyce, J.A., Gompert, Z., Nice, C.C., & Sanders, N.J. 2006. Plant genotypic diversity predicts community structure and governs an ecosystem process. *Science* 313: 966–968.
- Donohue, K. 2004. Density-dependent multilevel selection in the Great Lakes sea rocket. *Ecology* 85: 180–191.
- Dudley, S. a, & File, A.L. 2007. Kin recognition in an annual plant. *Biology letters* 3: 435–438.
- Dudley, S. a., Murphy, G.P., & File, A.L. 2013. Kin recognition and competition in plants (D. Robinson, Ed.). *Functional Ecology* 27: 898–906.
- Dunbabin, V., Rengel, Z., & Diggle, A.J. 2004. Simulating form and function of root systems : efficiency of nitrate uptake is dependent on root system architecture and. *Functional Ecology* 18: 204–211.
- Ehlers, B.K., & Thompson, J. 2004. Do co-occurring plant species adapt to one another? The response of Bromus erectus to the presence of different Thymus vulgaris chemotypes. *Oecologia* 141: 511–518.
- Escarre, J., Houssard, C., & Thompson, J.D. 1994. An experimental study of the role of seedling density and neighbor relatedness in the persistence of Rumex acetosella in an old-field succession. *Canadian Journal of Botany* 72: 1273–1281.
- Falik, O., Reides, P., Gersani, M., & Novoplansky, A. 2003. Self/non-self discrimination in roots. *Journal of Ecology* 91: 525–531.
- Falster, D.S., & Westoby, M. 2003. Plant height and evolutionary games. Trends in Ecology & Evolution 18: 337–343.
- Fitter, A.H., & Stickland, T.R. 1991. Architectural analysis of plant root systems 2. Influence of nutrient supply on architecture in contrasting plant species. *New Phytologist* 118: 383–389.

- Fitter, A.H., Stickland, T.R., Harvey, M.L., & Wilson, G.W. 1991. Architectural analysis of plant root systems 1. Architectural correlates of exploitation efficiency. *New Phytologist* 118: 375–382.
- Fort, F., Cruz, P., & Jouany, C. 2014. Hierarchy of root functional trait values and plasticity drive early-stage competition for water and phosphorus among grasses. *Functional Ecology* 28: 1030–1040.
- Fridley, J.D., Grime, J.P., & Bilton, M. 2007. Genetic identity of interspecific neighbours mediates plant responses to competition and environmental variation in a species-rich grassland. *Journal of Ecology* 95: 908–915.
- Ge, Z., Rubio, G., & Lynch, J.P. 2000. The importance of root gravitropism for interroot competition and phosphorus acquisition efficiency: results from a geometric simulation model. *Plant and soil* 218: 159–171.
- Geber, M.A., Watson, M.A., & Furnish, R. 1992. Genetic Differences in Clonal Demography in Eichhornia Crassipes. *The Journal of Ecology* 80: 329–341.
- Genung, M.A., Bailey, J.K., & Schweitzer, J.A. 2013. The Afterlife of Interspecific Indirect Genetic Effects: Genotype Interactions Alter Litter Quality with Consequences for Decomposition and Nutrient Dynamics. *PLoS ONE* 8: e53718.
- Genung, M.A., Bailey, J.K., & Schweitzer, J.A. 2012. Welcome to the neighbourhood: interspecific genotype by genotype interactions in Solidago influence above- and belowground biomass and associated communities. *Ecology letters* 15: 65–73.
- Gersani, M., Brown, J.S., O'Brien, E.E., Maina, G.M., & Abramsky, Z. 2001. Tragedy of the commons as a result of root competition. *Journal of Ecology* 89: 660–669.
- Givnish, T.J. 2002. Ecological constraints on the evolution of plasticity in plants. *Evolutionary Ecology* 16: 213–242.
- Goldberg, D.E. 1996. Competitive ability: Definitions, contingency and correlated traits. *Philosophical Transactions of the Royal Society B: Biological Sciences* 351: 1377–1385.
- Goldberg, D.E., & Barton, A.M. 1992. Patterns and Consequences of Interspecific Competition in Natural Communities: A Review of Field Experiments with Plants. *The American Naturalist* 139: 771–801.
- Goldberg, D.E., & Landa, K. 1991. Competitive effect and response hierarchies and correlated traits in the early stages of competition. *Journal of Ecology* 79: 1013–1030.
- Götzenberger, L., de Bello, F., Bråthen, K.A.K.A., Davison, J., Dubuis, A., Guisan, A., Lepš, J., Lindborg, R., Moora, M., Pärtel, M., Pellissier, L., Pottier, J., Vittoz, P., Zobel, K., & Zobel, M. 2012. Ecological assembly rules in plant communities – approaches, patterns and prospects. *Biological Reviews* 87: 111–127.
- Griffith, T.M., & Sultan, S.E. 2005. Shade tolerance plasticity in response to neutral vs green shade cues in Polygonum species of contrasting ecological breadth. *New Phytologist* 166: 141–148.
- Gruntman, M., & Novoplansky, A. 2004. Physiologically mediated self/non-self discrimination in roots. *Proceedings of the National Academy of Sciences of the United States of America* 101: 3863–3867.
- Hamilton, W.D. 1964. The genetical evolution of social behaviour. I, II. Journal of Theoretical Biology 7: 1–52.
- Hardin, G. 1968. The tragedy of the commons. Science 162: 1243-1248.
- Hart, S.P., Freckleton, R.P., & Levine, J.M. 2018. How to quantify competitive ability. *Journal of Ecology*, 106: 1902–1909

- Hempel, S., Goetzenberger, L., Kuehn, I., Michalski, S.G., Rillig, M.C., Zobel, M., & Moora, M. 2013. Mycorrhizas in the Central European flora: relationships with plant life history traits and ecology. *Ecology* 94: 1389–1399.
- Herben, T., & Goldberg, D.E. 2014. Community assembly by limiting similarity vs. competitive hierarchies: testing the consequences of dispersion of individual traits. *Journal of Ecology* 102: 156–166.
- Herms, D.A., & Mattson, W.J. 1992. The dilemma of plants: To grow or defend. *Quarterly Review of Biology* 67: 283–335.
- Hess, L., & De Kroon, H. 2007. Effects of rooting volume and nutrient availability as an alternative explanation for root self/non-self discrimination. *Journal of Ecology* 95: 241–251.
- Hodge, A. 2004. The plastic plant: root responses to heterogeneous supplies of nutrients. *New Phytologist* 162: 9–24.
- Hoekstra, N.J., Suter, M., Finn, J.A., Husse, S., & Lüscher, A. 2015. Do belowground vertical niche differences between deep- and shallow-rooted species enhance resource uptake and drought resistance in grassland mixtures? *Plant and Soil* 394: 21–34.
- Holzapfel, C., & Alpert, P. 2003. Root cooperation in a clonal plant: connected strawberries segregate roots. *Oecologia* 134: 72–77.
- Kaye, J.P., & Hart, S.C. 1997. Competition for nitrogen between plants and soil microorganisms. *Trends in Ecology & Evolution* 12: 139–143.
- Keddy, P., Fraser, L.H., & Wisheu, I.C. 1998. A comparative approach to examine competitive response of 48 wetland plant species. *Journal of vegetation Science* 9: 777–786.
- Keddy, P., Nielsen, K., Weiher, E., & Lawson, R. 2002. Relative competitive performance of 63 species of terrestrial herbaceous plants. *Journal of vegetation science* 13: 5–16.
- Kelly, J.K. 1996. Kin selection in the annual plant Impatiens capensis. *American Naturalist* 147: 899–918.
- Knops, J.M.H., Bradley, K.L., & Wedin, D.A. 2002. Mechanisms of plant species impacts on ecosystem nitrogen cycling. *Ecology letters* 5: 454–466.
- Koziol, L., & Bever, J.D. 2015. Mycorrhizal response trades off with plant growth rate and increases with plant successional status. *Ecology* 96: 1768–1774.
- Kraft, N.J.B., Godoy, O., & Levine, J.M. 2015. Plant functional traits and the multidimensional nature of species coexistence. *Proceedings of the National Academy of Sciences of the United States of America* 112: 797–802.
- Kramer-Walter, K.R., Bellingham, P.J., Millar, T.R., Smissen, R.D., Richardson, S.J., & Laughlin, D.C. 2016. Root traits are multidimensional: specific root length is independent from root tissue density and the plant economic spectrum. *Journal of Ecology* 104: 1299–1310.
- Kunstler, G., Lavergne, S., Courbaud, B., Thuiller, W., Vieilledent, G., Zimmermann, N.E., Kattge, J., & Coomes, D.A. 2012. Competitive interactions between forest trees are driven by species' trait hierarchy, not phylogenetic or functional similarity: implications for forest community assembly. *Ecology letters* 15: 831–840.
- Lau, J.A., Strengbom, J., Stone, L.R., Reich, P.B., & Tiffin, P. 2008. Direct and indirect effects of CO2, nitrogen, and community diversity on plant-enemy interactions. *ECOLOGY* 89: 226–236.

- Lauchlan, H., Irene, C., Keddy, P., Fraser, L.H., & Wisheu, I.C. 1998. A comparative approach to examine competitive response of 48 wetland plant species. *Journal of Vegetation Science* 9: 777–786.
- Lavorel, S., & Garnier, E. 2002. Predicting changes in community composition and ecosystem functioning from plant traits: Revisiting the Holy Grail. *Functional Ecology* 16: 545–556.
- Leeflang, L., During, H.J., & Werger, M.J.A. 1998. The role of petioles in light acquisition by Hydrocotyle vulgaris L. in a vertical light gradient. 117: 235–238.
- Lemmermeyer, S., Lörcher, L., van Kleunen, M., & Dawson, W. 2015. Testing the Plant Growth-Defense Hypothesis Belowground: Do Faster-Growing Herbaceous Plant Species Suffer More Negative Effects from Soil Biota than Slower-Growing Ones? *The American Naturalist* 186: 264–271.
- Loehle, C. 2000. Strategy Space and the Disturbance Spectrum: A Life-History Model for Tree Species Coexistence. *The American naturalist* 156: 14–33.
- Lovett-Doust, L. 1981. Intraclonal variaton and competition in Ranunuculus repens. *New Phytologist* 89: 495–502.
- Luo, W., Callaway, R.M., & Atwater, D.Z. 2016. Intraspecific diversity buffers the inhibitory effects of soil biota. *Ecology* 97: 1913–1918.
- Lynch, J. 1995. Root Architecture and Plant Productivity. *Plant Physiology* 109: 7–13.
- Lynch, J.P., & Brown, K.M. 2001. Topsoil foraging an architectural adaptation of plants to low phosphorus availability. *Plant and Soil* 237: 225–237.
- MacArthur, R., & Levins, R. 1967. The Limiting Similarity, Convergence, and Divergence of Coexisting Species. *The American Naturalist* 101: 377–385.
- Madritch, M.D., & Lindroth, R.L. 2011. Soil microbial communities adapt to genetic variation in leaf litter inputs. *Oikos* 120: 1696–1704.
- Mahall, B.E., & Callaway, R.M. 1992. Root communication mechanisms and intracommunity distributions of two Mojave Desert shrubs. *Ecology* 73: 2145–2151.
- Maherali, H. 2014. Is there an association between root architecture and mycorrhizal growth response? *New Phytologist* 204: 192–200.
- Maron, J.L., Marler, M., Klironomos, J.N., & Cleveland, C.C. 2011. Soil fungal pathogens and the relationship between plant diversity and productivity. *Ecology letters* 14: 36–41.
- McNickle, G.G., & Brown, J.S. 2014. An ideal free distribution explains the root production of plants that do not engage in a tragedy of the commons game. *Journal of Ecology* 102: 963–971.
- Mercer, C.A., & Eppley, S.M. 2014. Kin and sex recognition in a dioecious grass. *Plant Ecology* 215: 845–852.
- Mitchell, C.E., Tilman, D., & Groth, J. V. 2002. Effects of grassland plant species diversity, abundance, and composition on foliar fungal disease. *Ecology* 83: 1713– 1726.
- Mommer, L., Van Ruijven, J., De Caluwe, H., Smit-Tiekstra, E.A., Wagemaker, A.M.C., Joop, N.O., Bögemann, M.G., van der Weerden, G., Frank, B., & de Kroon, H. 2010. Unveiling below-ground species abundance in a biodiversity experiment: a test of vertical niche differentiation among grassland species. *Journal of Ecology* 98: 1117– 1127.
- Moore, P.D., & Chapman, C.S.B. 1986. *Methods in plant ecology*. Blackwell Scientific Publications, Oxford, UK.
- Moran, N.A. 1992. The evolutionary maintenance of alternative phenotypes. *American Naturalist* 139: 971–989.

- Murphy, G.P., & Dudley, S. a. 2007. Above- and below-ground competition cues elicit independent responses. *Journal of Ecology* 95: 261–272.
- Murphy, G.P., & Dudley, S. a. 2009. Kin recognition: Competition and cooperation in Impatiens (Balsaminaceae). *American journal of botany* 96: 1990–1996.
- Newton, P.C.D., Hay, M.J.M., Thomas, V.J., & Dick, H.B. 1992. Viability of axillary buds of white clover (Trifolium repens) in grazed pasture. *The Journal of Agricultural Science* 119: 345–354.
- O'Brien, E.E., Brown, J.S., & Moll, J.D. 2007. Roots in space: a spatially explicit model for below-ground competition in plants. *Proceedings of the Royal Society B: Biological Sciences* 274: 929–934.
- O'Brien, E.E., Gersani, M., & Brown, J.S. 2005. Root proliferation and seed yield in response to spatial heterogeneity of below-ground competition. *The New phytologist* 168: 401–412.
- Pagès, L. 2011. Links between root developmental traits and foraging performance. *Plant, Cell & Environment* 34: 1749–1760.
- Parker, J.D., Salminen, J.-P., & Agrawal, A.A. 2010. Herbivory enhances positive effects of plant genotypic diversity. *Ecology letters* 13: 553–563.
- Parrish, J.A.D., & Bazzaz, F.A. 1976. Underground Niche Separation in Successional Plants. *Ecology* 57: 1281–1288.
- Postma, J.A., & Lynch, J.P. 2012. Complementarity in root architecture for nutrient uptake in ancient maize/bean and maize/bean/squash polycultures. *Annals of Botany* 110: 521–534.
- Ravenek, J.M., Mommer, L., Visser, E.J.W., van Ruijven, J., van der Paauw, J.W., Smit-Tiekstra, A., de Caluwe, H., & de Kroon, H. 2016. Linking root traits and competitive success in grassland species. *Plant and Soil* 407: 39–53.
- Reich, P.B. 2014. The world-wide 'fast-slow' plant economics spectrum: a traits manifesto. *Journal of Ecology* 102: 275–301.
- Ripley, B.D. 1976. The second-order analysis of stationary point processes. *Journal of Applied Probability* 13: 255–266.
- Robinson, D. 1994. The responses of plants to non-uniform supplies of nutrients. *New Phytologist* 127: 635–674.
- Robinson, D., Hodge, A., & Fitter, A. 2003. Constraints on the Form and Function of Root Systems BT – Root Ecology. In de Kroon, H. & Visser, E.J.W. (eds.), pp. 1– 31. Springer Berlin Heidelberg, Berlin, Heidelberg.
- Rowlingson, B.S., & Diggle, P.J. 1993. Splancs: Spatial point pattern analysis code in S-plus. Computers & Geosciences 19: 627–655.
- Rubio, G. 2001. Root Gravitropism and Below-ground Competition among Neighbouring Plants: A Modelling Approach. *Annals of Botany* 88: 929–940.
- Ryser, P. 1996. The importance of tissue density for growth and life span of leaves and roots: a comparison of five ecologically contrasting grasses. *Functional Ecology* 10: 717–723.
- Schmitt, J., McCormac, A.C., & Smith, H. 1995. A test of the adaptive plasticity hypothesis using transgenic and mutant plants disabled in phytochrome-mediated elongation responses to neighbors. *American Naturalist* 146: 937–953.
- Schnitzer, S.A., Klironomos, J.N., HilleRisLambers, J., Kinkel, L.L., Reich, P.B., Xiao, K., Rillig, M.C., Sikes, B.A., Callaway, R.M., Mangan, S.A., van Nes, E.H., & Scheffer, M. 2011. Soil microbes drive the classic plant diversity-productivity pattern. *Ecology* 92: 296–303.

- Schoeb, C., Kerle, S., Karley, A.J., Morcillo, L., Pakeman, R.J., Newton, A.C., & Brooker, R.W. 2015. Intraspecific genetic diversity and composition modify specieslevel diversity-productivity relationships. *New phytologist* 205: 720–730.
- Schweitzer, J.A., Bailey, J.K., Hart, S.C., Wimp, G.M., Chapman, S.K., & Whitham, T.G. 2005a. The interaction of plant genotype and herbivory decelerate leaf litter decomposition and alter nutrient dynamics. *Oikos* 110: 133–145.
- Schweitzer, J.A., Bailey, J.K., Hart, S.C., & Whitham, T.G. 2005b. Nonadditive effects of mixing cottonwood genotypes on litter decomposition and nutrient dynamics. *Ecology* 86: 2834–2840
- Schwinning, S., & Weiner, J. 1998. Mechanisms determining the degree of size asymmetry in competition among plants. *Oecologia* 113: 447–455.
- Semchenko, M., Abakumova, M., Lepik, A., & Zobel, K. 2013. Plants are least suppressed by their frequent neighbours: the relationship between competitive ability and spatial aggregation patterns. *Journal of Ecology* 101: 1313–1321.
- Semchenko, M., John, E.A., & Hutchings, M.J. 2007a. Effects of physical connection and genetic identity of neighbouring ramets on root-placement patterns in two clonal species. *The New phytologist* 176: 644–654
- Semchenko, M., Hutchings, M.J., & John, E.A. 2007b. Challenging the tragedy of the commons in root competition: confounding effects of neighbour presence and substrate volume. *Journal of Ecology* 95: 252–260.
- Semchenko, M., Saar, S., & Lepik, A. 2014. Plant root exudates mediate neighbour recognition and trigger complex behavioural changes. *The New phytologist* 204: 631– 637.
- Semchenko, M., Zobel, K., & Hutchings, M.J. 2010. To compete or not to compete: an experimental study of interactions between plant species with contrasting root behaviour. *Evolutionary Ecology* 24: 1433–1445.
- Silvertown, J. 2004. Plant coexistence and the niche. *Trends in Ecology & Evolution* 19: 605–611.
- Silvertown, J., & Gordon, D.M. 1989. A Framework for Plant Behavior. *Annual Review* of Ecology and Systematics 20: 349–366.
- Steinbeiss, S., Bessler, H., Engels, C., Temperton, V.M., Buchmann, N., Roscher, C., Kreutziger, Y., Baade, J., Habekost, M., & Gleixner, G. 2008. Plant diversity positively affects short-term soil carbon storage in experimental grasslands. *Global Change Biology* 14: 2937–2949.
- Tjoelker, M.G., Craine, J.M., Wedin, D., Reich, P.B., & Tilman, D. 2005. Linking leaf and root trait syndromes among 39 grassland and savannah species. *New phytologist* 167: 493–508.
- Tonsor, S.J. 1989. Relatedness and Intraspecific Competition in Plantago lanceolata. *The American Naturalist* 134: 897–906.
- Tooker, J.F., & Frank, S.D. 2012. Genotypically diverse cultivar mixtures for insect pest management and increased crop yields. *Journal of Applied Ecology* 49: 974–985.
- Turkington, R., & Harper, J.L. 1979. The Growth, Distribution and Neighbour Relationships of Trifolium Repens in a Permanent Pasture: II. Inter- and Intra-Specific Contact. *Journal of Ecology* 67: 219–230.
- Valverde-Barrantes, O.J., Smemo, K.A., Feinstein, L.M., Kershner, M.W., & Blackwood, C.B. 2013. The distribution of below-ground traits is explained by intrinsic species differences and intraspecific plasticity in response to root neighbours. *Journal of Ecology* 101: 933–942.

- Waldman, B. 1988. The Ecology of kin recognition. *Annual Review of Ecology, Evolution, and Systematics* 19: 543–571.
- Wang, X.-Y., Miao, Y., Yu, S., Chen, X.-Y., & Schmid, B. 2014. Genotypic diversity of an invasive plant species promotes litter decomposition and associated processes. *Oecologia* 174: 993–1005.
- Wang, P., Stieglitz, T., Zhou, D.W., & Cahill Jr, J.F. 2010. Are competitive effect and response two sides of the same coin, or fundamentally different? *Functional Ecology* 24: 196–207.
- Watson, M.A. 1984. Developmental Constraints: Effect on Population Growth and Patterns of Resource Allocation in a Clonal Plant Author. *The American naturalist* 123: 411–426.
- Weiher, E., Werf, A., Thompson, K., Roderick, M., Garnier, E., & Eriksson, O. 1999. Challenging Theophrastus: a common core list of plant traits for functional ecology. *Journal of Vegetation Science* 10: 609–620.
- Weijschedé, J., Martínková, J., de Kroon, H., & Huber, H. 2006. Shade avoidance in Trifolium repens: costs and benefits of plasticity in petiole length and leaf size. *The New phytologist* 172: 655–666.
- Weiner, J. 1990. Asymmetric competition in plant populations. *Trends in Ecology and Evolution* 5: 360–364.
- Westoby, M., Falster, D.S., Moles, A.T., Vesk, P. a., & Wright, I.J. 2002. Plant ecological strategies: Some Leading Dimensions of Variation Between Species. *Annual Review of Ecology and Systematics* 33: 125–159.
- Whitham, T.G., Bailey, J.K., Schweitzer, J.A., Shuster, S.M., Bangert, R.K., LeRoy, C.J., Lonsdorf, E. V, Allan, G.J., DiFazio, S.P., Potts, B.M., Fischer, D.G., Gehring, C.A., Lindroth, R.L., Marks, J.C., Hart, S.C., Wimp, G.M., & Wooley, S.C. 2006. A framework for community and ecosystem genetics: from genes to ecosystems. *Nature reviews genteics* 7: 510–523.
- Whitlock, R. 2014. Relationships between adaptive and neutral genetic diversity and ecological structure and functioning: a meta-analysis. *Journal of Ecology* 102: 857–872.
- Willson, M.F., Hoppes, W.G., Goldman, D.A., Thomas, P.A., Katusie-Malmborg, P.L.,
 & Bothwell, J.L. 1987. Sibling Competition in Plants: An Experimental Study. *The American naturalist* 129: 304–311.
- Zhu, Y.Y., Chen, H.R., Fan, J.H., Wang, Y.Y., Li, Y., Chen, J.B., Fan, J.X., Yang, S.S., Hu, L.P., Leung, H., Mew, T.W., Teng, P.S., Wang, Z.H., & Mundt, C.C. 2000. Genetic diversity and disease control in rice. *Nature* 406: 718–722.

ACKNOWLWDGEMENTS

First and foremost, I thank my supervisor Marina Semchenko, for all patience, guidance and support since my master studies. Also I am very grateful to my second supervisor Kristjan Zobel for introducing me to the field of plant ecology and all of the support during my long studies. I am grateful to all of our workgroup members whom I have worked together with during these experiments and big thanks to all co-authors and technical supporters who helped me with papers. My special thanks goes to John Davison for providing valuable comments, incredible statistical ideas and linguistic corrections.

I am particularly thankful to Siim-Kaarel for believing in me and all his support, help and guidance when it was most needed. I am grateful to my daughters, Hanna and Tuule, for their understanding and patience.

This study was supported by Estonian Science foundation (grants 9332 and 9269), Institutional Research Funding (IUT 20–31) of the Estonian Ministry of Education and Research, University of Tartu (0119) and the University of Manchester.

PUBLICATIONS

CURRICULUM VITAE

Name:	Anu Lepik
Date of Birth:	30 December, 1981
Citizenship:	Estonian
Address:	Institute of Ecology and Earth Sciences, University of Tartu,
	Lai 40, Tartu 51005, Estonia
e-mail:	anu.lepik@ut.ee

Education and professional employment:

2018	University of Tartu, plant ecology specialist
2010–2018	University of Tartu, PhD studies (botany and ecology)
2007-2010	University of Tartu, MSc (plant and fungal sciences), Cum laude
2000-2007	University of Tartu, BMc (biology)
1997-2000	Saaremaa Secondary School
1992–1997	Salme Primary School
1989–1992	Anseküla Elementary School
1988–1989	Salme Primary School
	-

Research interests:

Plant ecology, kin recognition in plants, plant competitive ability and phenotypic plasticity, plant-soil interactions

Publications:

- Lepik, A., Abakumova, M., Davison, J., Zobel, K. & Semchenko, M. (2019). Spatial mapping of root system reveals inefficient soil exploration and a lack of territoriality in temperate grassland plants. *Manuscript in preparation*
- Nettan, S., Thetloff, M., Lepik, A., Semchenko, M. & Zobel, K. (2019). Manipulation of vegetation with activated carbon reveals the role of root exudates in shaping native grassland communities. *Journal of Vegetation Science*, 30:1056–1067. 10.1111/jvs.12808
- Semchenko, M, Nettan, S., Sepp, A., Zhang, Q., Abakumova, M., Davison, J., Kalamees, R., Lepik, A., Püssa, K., Saar, S., Saarma, M., Thetloff, M. & Zobel, K. (2019). Soil biota and chemical interactions promote co-existence in co-evolved grassland communities. *Journal of Ecology*, 107:2611–2622. 10.1111/1365-2745.13220
- Semchenko, Marina; Lepik, Anu; Abakumova, Maria & Zobel, Kristjan (2018) Different sets of belowground traits predict the ability of plant species to suppress and tolerate their competitors. *Plant and Soil*, 424(1–2), 157–169. 0000–0000.10.1007/s11104-017-3282-1.
- Semchenko, Marina; Saar, Sirgi & Lepik, Anu (2017). Intraspecific genetic diversity modulates plant-soil feedback and nutrient cycling. *New Phytologist*, 219 (1), 90–98. 10.1111/nph.14653.

- Abakumova, Maria; Zobel, Kristjan; Lepik, Anu & Semchenko, Marina (2016). Plasticity in plant functional traits is shaped by variability in neighbourhood species composition. *New Phytologist*, 211 (2), 455–463. 10.1111/nph.13935.
- Semchenko, Marina; Saar, Sirgi & Lepik, Anu (2014). Plant root exudates mediate neighbour recognition and trigger complex behavioural changes. *New Phytologist*, 204, 3, 631–637. 10.1111/nph.12930.
- Semchenko, Marina; Abakumova, Maria; Lepik, Anu & Zobel, Kristjan (2013). Plants are least suppressed by their frequent neighbours: the relationship between competitive ability and spatial aggregation patterns. *Journal of Ecology*, 101 (5), 1313–1321. 10.1111/1365-2745.12127.
- Lepik, Anu; Abakumova, Maria; Zobel, Kristjan & Semchenko, Marina (2012). Kin recognition is density-dependent and uncommon among temperate grassland plants. *Functional Ecology*, 26 (5), 1214–1220. 10.1111/j.1365-2435.2012.02037.x.

Popular-scientific publications:

Mägi, M., Lepik, A. (2014). Tavituvate rasvatihaste (Parus major) kehakaalu ööpäevased erinevused. Hirundo, 27 (1), 9–20.

Conference presentations:

- Lepik, A. Interspecific variation in plant responses to genetic relatedness of neighbours. Oral presentation. International doctoral student's conference: Next generation insights into geosciences and ecology. 12–13 May 2011, Tartu, Estonia
- Lepik, A. Interspecific variation in plant responses to genetic relatedness of neighbours. *Oral presentation*. 26th Conference of the Plant Population Biology Section of the Ecological Society of Germany, Austria and Switzerland (GfÖ). 9–11 May 2013, Tartu, Estonia.
- Lepik, A., Abakumova, M., Zobel, K., Semchenko. M. Interspecific variation in plant responses to genetic relatedness of neighbours. *Poster presentation*. International Association of Vegetation Science (IAVS) 56th Symposium. 26–30 June, 2013, Tartu, Estonia

Worshops attended:

2013 Workshop-seminar for PhD students of natural sciences, Voore, Estonia

Awards:

2007 Estonian National Contest for Young Scientists at university level (Biosciences and Environment), Diploma.

Other scientific activities:

Co-organizer of 56th IAVS Symposium in 26-30 June 2013, Tartu, Estonia

ELULOOKIRJELDUS

Nimi:	Anu Lepik
Sünniaeg:	30. detsember, 1981
Kodakondsus:	Eesti
Aadress:	Ökoloogia ja maateaduste instituut, Tartu Ülikool, Lai 40, Tartu
	51005, Eesti
e-mail:	anu.lepik@ut.ee

Amet ja haridus:

2018	Tartu Ülikool, taimeökoloogia spetsialist
2010-2018	Tartu Ülikool, doktorantuur (botaanika ja ökoloogia)
2007-2010	Tartu Ülikool, magistratuur (taime- ja seeneteadus), Cum laude
2000-2007	Tartu Ülikool, bakalaureus (bioloogia)
1997-2000	Saaremaa Ühisgümnaasium
1992–1997	Salme Põhikool
1989–1992	Anseküla Algkool
1988–1989	Salme Põhikool

Peamised uurimisvaldkonnad:

Taimeökoloogia, taimede sugulaste äratundmine, taimede konkurentsivõime ja fenotüüpiline plastilisus, taime ja mulla omavahelised interaktsioonid

Teadusartiklid:

- Lepik, A., Abakumova, M., Davison, J., Zobel, K. & Semchenko, M. (2019). Spatial mapping of root system reveals inefficient soil exploration and a lack of territoriality in temperate grassland plants. *Manuscript in preparation*
- Nettan, S., Thetloff, M., Lepik, A., Semchenko, M. & Zobel, K. (2019). Manipulation of vegetation with activated carbon reveals the role of root exudates in shaping native grassland communities. *Journal of Vegetation Science*, 30:1056–1067. 10.1111/jvs.12808
- Semchenko, M, Nettan, S., Sepp, A., Zhang, Q., Abakumova, M., Davison, J., Kalamees, R., Lepik, A., Püssa, K., Saar, S., Saarma, M., Thetloff, M. & Zobel, K. (2019). Soil biota and chemical interactions promote co-existence in co-evolved grassland communities. *Journal of Ecology*, 107:2611–2622. 10.1111/1365-2745.13220
- Semchenko, Marina; Lepik, Anu; Abakumova, Maria & Zobel, Kristjan (2018) Different sets of belowground traits predict the ability of plant species to suppress and tolerate their competitors.*Plant and Soil*, 424(1–2), 157–169. 0000–0000.10.1007/s11104-017-3282-1.
- Semchenko, Marina; Saar, Sirgi & Lepik, Anu (2017). Intraspecific genetic diversity modulates plant-soil feedback and nutrient cycling. *New Phytologist*, 219 (1), 90–98 .10.1111/nph.14653.

- Abakumova, Maria; Zobel, Kristjan; Lepik, Anu & Semchenko, Marina (2016). Plasticity in plant functional traits is shaped by variability in neighbourhood species composition. *New Phytologist*, 211 (2), 455–463. 10.1111/nph.13935.
- Semchenko, Marina; Saar, Sirgi & Lepik, Anu (2014). Plant root exudates mediate neighbour recognition and trigger complex behavioural changes. *New Phytologist*, 204, 3, 631–637. 10.1111/nph.12930.
- Semchenko, Marina; Abakumova, Maria; Lepik, Anu & Zobel, Kristjan (2013). Plants are least suppressed by their frequent neighbours: the relationship between competitive ability and spatial aggregation patterns. *Journal of Ecology*, 101 (5), 1313–1321. 10.1111/1365-2745.12127.
- Lepik, Anu; Abakumova, Maria; Zobel, Kristjan & Semchenko, Marina (2012). Kin recognition is density-dependent and uncommon among temperate grassland plants. *Functional Ecology*, 26 (5), 1214–1220. 10.1111/j.1365-2435.2012.02037.x.

Populaarteaduslikud artiklid:

Mägi, M., Lepik, A. (2014). Tavituvate rasvatihaste (Parus major) kehakaalu ööpäevased erinevused. Hirundo, 27 (1), 9–20.

Konverentsi ettekanded:

- Lepik, A. Interspecific variation in plant responses to genetic relatedness of neighbours. *Oral presentation*. International doctoral student's conference: *Next generation insights into geosciences and ecology*. 12.–13. mai 2011, Tartu, Eesti
- Lepik, A. Interspecific variation in plant responses to genetic relatedness of neighbours. *Oral presentation*. 26th Conference of the Plant Population Biology Section of the Ecological Society of Germany, Austria and Switzerland (GfÖ). 9.–11. mai 2013, Tartu, Eesti.
- Lepik, A., Abakumova, M., Zobel, K., Semchenko. M. Interspecific variation in plant responses to genetic relatedness of neighbours. *Poster presentation*. International Association of Vegetation Science (IAVS) 56th Symposium. 26.–30. juuni, 2013, Tartu, Eesti

Töötoad ja seminarid:

2013 Loodusteaduste doktorantide esinemisoskuste koolitus-seminar, Voore, Eesti

Tunnustused:

2007 Üliõpilastööde riiklik konkurss (bio- ja keskkonnateaduste valdkond), Diplom

Muud:

56th IAVS Symposium – Vegetation patterns & their underlying processes, kaaskorraldaja, 26.–30. juuni 2013, Tartu, Eesti

DISSERTATIONES BIOLOGICAE UNIVERSITATIS TARTUENSIS

- 1. Toivo Maimets. Studies of human oncoprotein p53. Tartu, 1991, 96 p.
- 2. Enn K. Seppet. Thyroid state control over energy metabolism, ion transport and contractile functions in rat heart. Tartu, 1991, 135 p.
- 3. Kristjan Zobel. Epifüütsete makrosamblike väärtus õhu saastuse indikaatoritena Hamar-Dobani boreaalsetes mägimetsades. Tartu, 1992, 131 lk.
- 4. Andres Mäe. Conjugal mobilization of catabolic plasmids by transposable elements in helper plasmids. Tartu, 1992, 91 p.
- 5. Maia Kivisaar. Studies on phenol degradation genes of *Pseudomonas* sp. strain EST 1001. Tartu, 1992, 61 p.
- 6. Allan Nurk. Nucleotide sequences of phenol degradative genes from *Pseudomonas sp.* strain EST 1001 and their transcriptional activation in *Pseudomonas putida*. Tartu, 1992, 72 p.
- 7. Ülo Tamm. The genus *Populus* L. in Estonia: variation of the species biology and introduction. Tartu, 1993, 91 p.
- 8. Jaanus Remme. Studies on the peptidyltransferase centre of the *E.coli* ribosome. Tartu, 1993, 68 p.
- 9. Ülo Langel. Galanin and galanin antagonists. Tartu, 1993, 97 p.
- 10. Arvo Käärd. The development of an automatic online dynamic fluorescense-based pH-dependent fiber optic penicillin flowthrought biosensor for the control of the benzylpenicillin hydrolysis. Tartu, 1993, 117 p.
- 11. Lilian Järvekülg. Antigenic analysis and development of sensitive immunoassay for potato viruses. Tartu, 1993, 147 p.
- 12. Jaak Palumets. Analysis of phytomass partition in Norway spruce. Tartu, 1993, 47 p.
- 13. Arne Sellin. Variation in hydraulic architecture of *Picea abies* (L.) Karst. trees grown under different environmental conditions. Tartu, 1994, 119 p.
- 13. **Mati Reeben**. Regulation of light neurofilament gene expression. Tartu, 1994, 108 p.
- 14. Urmas Tartes. Respiration rhytms in insects. Tartu, 1995, 109 p.
- 15. **Ülo Puurand**. The complete nucleotide sequence and infections *in vitro* transcripts from cloned cDNA of a potato A potyvirus. Tartu, 1995, 96 p.
- 16. **Peeter Hõrak**. Pathways of selection in avian reproduction: a functional framework and its application in the population study of the great tit (*Parus major*). Tartu, 1995, 118 p.
- 17. Erkki Truve. Studies on specific and broad spectrum virus resistance in transgenic plants. Tartu, 1996, 158 p.
- 18. **Illar Pata**. Cloning and characterization of human and mouse ribosomal protein S6-encoding genes. Tartu, 1996, 60 p.
- 19. Ülo Niinemets. Importance of structural features of leaves and canopy in determining species shade-tolerance in temperature deciduous woody taxa. Tartu, 1996, 150 p.

- 20. **Ants Kurg**. Bovine leukemia virus: molecular studies on the packaging region and DNA diagnostics in cattle. Tartu, 1996, 104 p.
- 21. **Ene Ustav**. E2 as the modulator of the BPV1 DNA replication. Tartu, 1996, 100 p.
- 22. Aksel Soosaar. Role of helix-loop-helix and nuclear hormone receptor transcription factors in neurogenesis. Tartu, 1996, 109 p.
- 23. **Maido Remm**. Human papillomavirus type 18: replication, transformation and gene expression. Tartu, 1997, 117 p.
- 24. **Tiiu Kull**. Population dynamics in *Cypripedium calceolus* L. Tartu, 1997, 124 p.
- 25. Kalle Olli. Evolutionary life-strategies of autotrophic planktonic microorganisms in the Baltic Sea. Tartu, 1997, 180 p.
- 26. **Meelis Pärtel**. Species diversity and community dynamics in calcareous grassland communities in Western Estonia. Tartu, 1997, 124 p.
- 27. **Malle Leht**. The Genus *Potentilla* L. in Estonia, Latvia and Lithuania: distribution, morphology and taxonomy. Tartu, 1997, 186 p.
- 28. **Tanel Tenson**. Ribosomes, peptides and antibiotic resistance. Tartu, 1997, 80 p.
- 29. Arvo Tuvikene. Assessment of inland water pollution using biomarker responses in fish *in vivo* and *in vitro*. Tartu, 1997, 160 p.
- Urmas Saarma. Tuning ribosomal elongation cycle by mutagenesis of 23S rRNA. Tartu, 1997, 134 p.
- 31. **Henn Ojaveer**. Composition and dynamics of fish stocks in the gulf of Riga ecosystem. Tartu, 1997, 138 p.
- 32. **Lembi Lõugas**. Post-glacial development of vertebrate fauna in Estonian water bodies. Tartu, 1997, 138 p.
- 33. **Margus Pooga**. Cell penetrating peptide, transportan, and its predecessors, galanin-based chimeric peptides. Tartu, 1998, 110 p.
- 34. Andres Saag. Evolutionary relationships in some cetrarioid genera (Lichenized Ascomycota). Tartu, 1998, 196 p.
- 35. Aivar Liiv. Ribosomal large subunit assembly in vivo. Tartu, 1998, 158 p.
- 36. **Tatjana Oja**. Isoenzyme diversity and phylogenetic affinities among the eurasian annual bromes (*Bromus* L., Poaceae). Tartu, 1998, 92 p.
- 37. **Mari Moora**. The influence of arbuscular mycorrhizal (AM) symbiosis on the competition and coexistence of calcareous grassland plant species. Tartu, 1998, 78 p.
- Olavi Kurina. Fungus gnats in Estonia (*Diptera: Bolitophilidae, Keropla-tidae, Macroceridae, Ditomyiidae, Diadocidiidae, Mycetophilidae*). Tartu, 1998, 200 p.
- 39. Andrus Tasa. Biological leaching of shales: black shale and oil shale. Tartu, 1998, 98 p.
- 40. Arnold Kristjuhan. Studies on transcriptional activator properties of tumor suppressor protein p53. Tartu, 1998, 86 p.
- 41. **Sulev Ingerpuu**. Characterization of some human myeloid cell surface and nuclear differentiation antigens. Tartu, 1998, 163 p.

- 42. Veljo Kisand. Responses of planktonic bacteria to the abiotic and biotic factors in the shallow lake Võrtsjärv. Tartu, 1998, 118 p.
- 43. Kadri Põldmaa. Studies in the systematics of hypomyces and allied genera (Hypocreales, Ascomycota). Tartu, 1998, 178 p.
- 44. **Markus Vetemaa**. Reproduction parameters of fish as indicators in environmental monitoring. Tartu, 1998, 117 p.
- 45. **Heli Talvik**. Prepatent periods and species composition of different *Oeso-phagostomum* spp. populations in Estonia and Denmark. Tartu, 1998, 104 p.
- 46. Katrin Heinsoo. Cuticular and stomatal antechamber conductance to water vapour diffusion in *Picea abies* (L.) karst. Tartu, 1999, 133 p.
- 47. **Tarmo Annilo**. Studies on mammalian ribosomal protein S7. Tartu, 1998, 77 p.
- 48. **Indrek Ots**. Health state indicies of reproducing great tits (*Parus major*): sources of variation and connections with life-history traits. Tartu, 1999, 117 p.
- 49. Juan Jose Cantero. Plant community diversity and habitat relationships in central Argentina grasslands. Tartu, 1999, 161 p.
- 50. **Rein Kalamees**. Seed bank, seed rain and community regeneration in Estonian calcareous grasslands. Tartu, 1999, 107 p.
- 51. **Sulev Köks**. Cholecystokinin (CCK) induced anxiety in rats: influence of environmental stimuli and involvement of endopioid mechanisms and serotonin. Tartu, 1999, 123 p.
- 52. Ebe Sild. Impact of increasing concentrations of O_3 and CO_2 on wheat, clover and pasture. Tartu, 1999, 123 p.
- 53. Ljudmilla Timofejeva. Electron microscopical analysis of the synaptonemal complex formation in cereals. Tartu, 1999, 99 p.
- 54. Andres Valkna. Interactions of galanin receptor with ligands and G-proteins: studies with synthetic peptides. Tartu, 1999, 103 p.
- 55. **Taavi Virro**. Life cycles of planktonic rotifers in lake Peipsi. Tartu, 1999, 101 p.
- 56. Ana Rebane. Mammalian ribosomal protein S3a genes and intronencoded small nucleolar RNAs U73 and U82. Tartu, 1999, 85 p.
- 57. **Tiina Tamm**. Cocksfoot mottle virus: the genome organisation and translational strategies. Tartu, 2000, 101 p.
- 58. **Reet Kurg**. Structure-function relationship of the bovine papilloma virus E2 protein. Tartu, 2000, 89 p.
- 59. **Toomas Kivisild**. The origins of Southern and Western Eurasian populations: an mtDNA study. Tartu, 2000, 121 p.
- 60. **Niilo Kaldalu**. Studies of the TOL plasmid transcription factor XylS. Tartu, 2000, 88 p.
- 61. **Dina Lepik**. Modulation of viral DNA replication by tumor suppressor protein p53. Tartu, 2000, 106 p.

- 62. **Kai Vellak**. Influence of different factors on the diversity of the bryophyte vegetation in forest and wooded meadow communities. Tartu, 2000, 122 p.
- 63. Jonne Kotta. Impact of eutrophication and biological invasionas on the structure and functions of benthic macrofauna. Tartu, 2000, 160 p.
- 64. **Georg Martin**. Phytobenthic communities of the Gulf of Riga and the inner sea the West-Estonian archipelago. Tartu, 2000, 139 p.
- 65. Silvia Sepp. Morphological and genetical variation of *Alchemilla L*. in Estonia. Tartu, 2000. 124 p.
- 66. **Jaan Liira**. On the determinants of structure and diversity in herbaceous plant communities. Tartu, 2000, 96 p.
- 67. **Priit Zingel**. The role of planktonic ciliates in lake ecosystems. Tartu, 2001, 111 p.
- 68. **Tiit Teder**. Direct and indirect effects in Host-parasitoid interactions: ecological and evolutionary consequences. Tartu, 2001, 122 p.
- 69. **Hannes Kollist**. Leaf apoplastic ascorbate as ozone scavenger and its transport across the plasma membrane. Tartu, 2001, 80 p.
- 70. **Reet Marits**. Role of two-component regulator system PehR-PehS and extracellular protease PrtW in virulence of *Erwinia Carotovora* subsp. *Carotovora*. Tartu, 2001, 112 p.
- 71. Vallo Tilgar. Effect of calcium supplementation on reproductive performance of the pied flycatcher *Ficedula hypoleuca* and the great tit *Parus major*, breeding in Nothern temperate forests. Tartu, 2002, 126 p.
- 72. **Rita Hõrak**. Regulation of transposition of transposon Tn4652 in *Pseudo-monas putida*. Tartu, 2002, 108 p.
- 73. Liina Eek-Piirsoo. The effect of fertilization, mowing and additional illumination on the structure of a species-rich grassland community. Tartu, 2002, 74 p.
- 74. **Krõõt Aasamaa**. Shoot hydraulic conductance and stomatal conductance of six temperate deciduous tree species. Tartu, 2002, 110 p.
- 75. **Nele Ingerpuu**. Bryophyte diversity and vascular plants. Tartu, 2002, 112 p.
- 76. **Neeme Tõnisson**. Mutation detection by primer extension on oligonucleotide microarrays. Tartu, 2002, 124 p.
- 77. **Margus Pensa**. Variation in needle retention of Scots pine in relation to leaf morphology, nitrogen conservation and tree age. Tartu, 2003, 110 p.
- 78. **Asko Lõhmus**. Habitat preferences and quality for birds of prey: from principles to applications. Tartu, 2003, 168 p.
- 79. Viljar Jaks. p53 a switch in cellular circuit. Tartu, 2003, 160 p.
- 80. **Jaana Männik**. Characterization and genetic studies of four ATP-binding cassette (ABC) transporters. Tartu, 2003, 140 p.
- 81. **Marek Sammul**. Competition and coexistence of clonal plants in relation to productivity. Tartu, 2003, 159 p
- 82. **Ivar Ilves**. Virus-cell interactions in the replication cycle of bovine papillomavirus type 1. Tartu, 2003, 89 p.

- 83. Andres Männik. Design and characterization of a novel vector system based on the stable replicator of bovine papillomavirus type 1. Tartu, 2003, 109 p.
- 84. **Ivika Ostonen**. Fine root structure, dynamics and proportion in net primary production of Norway spruce forest ecosystem in relation to site conditions. Tartu, 2003, 158 p.
- 85. **Gudrun Veldre**. Somatic status of 12–15-year-old Tartu schoolchildren. Tartu, 2003, 199 p.
- 86. Ülo Väli. The greater spotted eagle *Aquila clanga* and the lesser spotted eagle *A. pomarina*: taxonomy, phylogeography and ecology. Tartu, 2004, 159 p.
- 87. **Aare Abroi**. The determinants for the native activities of the bovine papillomavirus type 1 E2 protein are separable. Tartu, 2004, 135 p.
- 88. Tiina Kahre. Cystic fibrosis in Estonia. Tartu, 2004, 116 p.
- 89. **Helen Orav-Kotta**. Habitat choice and feeding activity of benthic suspension feeders and mesograzers in the northern Baltic Sea. Tartu, 2004, 117 p.
- 90. **Maarja Öpik**. Diversity of arbuscular mycorrhizal fungi in the roots of perennial plants and their effect on plant performance. Tartu, 2004, 175 p.
- 91. Kadri Tali. Species structure of *Neotinea ustulata*. Tartu, 2004, 109 p.
- 92. **Kristiina Tambets**. Towards the understanding of post-glacial spread of human mitochondrial DNA haplogroups in Europe and beyond: a phylogeographic approach. Tartu, 2004, 163 p.
- 93. Arvi Jõers. Regulation of p53-dependent transcription. Tartu, 2004, 103 p.
- 94. Lilian Kadaja. Studies on modulation of the activity of tumor suppressor protein p53. Tartu, 2004, 103 p.
- 95. Jaak Truu. Oil shale industry wastewater: impact on river microbial community and possibilities for bioremediation. Tartu, 2004, 128 p.
- 96. **Maire Peters**. Natural horizontal transfer of the *pheBA* operon. Tartu, 2004, 105 p.
- 97. Ülo Maiväli. Studies on the structure-function relationship of the bacterial ribosome. Tartu, 2004, 130 p.
- 98. Merit Otsus. Plant community regeneration and species diversity in dry calcareous grasslands. Tartu, 2004, 103 p.
- 99. Mikk Heidemaa. Systematic studies on sawflies of the genera *Dolerus, Empria,* and *Caliroa* (Hymenoptera: Tenthredinidae). Tartu, 2004, 167 p.
- 100. **Ilmar Tõnno**. The impact of nitrogen and phosphorus concentration and N/P ratio on cyanobacterial dominance and N_2 fixation in some Estonian lakes. Tartu, 2004, 111 p.
- 101. Lauri Saks. Immune function, parasites, and carotenoid-based ornaments in greenfinches. Tartu, 2004, 144 p.
- 102. **Siiri Rootsi**. Human Y-chromosomal variation in European populations. Tartu, 2004, 142 p.
- 103. **Eve Vedler**. Structure of the 2,4-dichloro-phenoxyacetic acid-degradative plasmid pEST4011. Tartu, 2005. 106 p.

- 104. Andres Tover. Regulation of transcription of the phenol degradation *pheBA* operon in *Pseudomonas putida*. Tartu, 2005, 126 p.
- 105. Helen Udras. Hexose kinases and glucose transport in the yeast *Hansenula polymorpha*. Tartu, 2005, 100 p.
- 106. Ave Suija. Lichens and lichenicolous fungi in Estonia: diversity, distribution patterns, taxonomy. Tartu, 2005, 162 p.
- 107. **Piret Lõhmus**. Forest lichens and their substrata in Estonia. Tartu, 2005, 162 p.
- 108. **Inga Lips**. Abiotic factors controlling the cyanobacterial bloom occurrence in the Gulf of Finland. Tartu, 2005, 156 p.
- 109. Krista, Kaasik. Circadian clock genes in mammalian clockwork, metabolism and behaviour. Tartu, 2005, 121 p.
- 110. **Juhan Javoiš**. The effects of experience on host acceptance in ovipositing moths. Tartu, 2005, 112 p.
- 111. **Tiina Sedman**. Characterization of the yeast *Saccharomyces cerevisiae* mitochondrial DNA helicase Hmi1. Tartu, 2005, 103 p.
- 112. **Ruth Aguraiuja**. Hawaiian endemic fern lineage *Diellia* (Aspleniaceae): distribution, population structure and ecology. Tartu, 2005, 112 p.
- 113. **Riho Teras**. Regulation of transcription from the fusion promoters generated by transposition of Tn4652 into the upstream region of *pheBA* operon in *Pseudomonas putida*. Tartu, 2005, 106 p.
- 114. **Mait Metspalu**. Through the course of prehistory in India: tracing the mtDNA trail. Tartu, 2005, 138 p.
- 115. Elin Lõhmussaar. The comparative patterns of linkage disequilibrium in European populations and its implication for genetic association studies. Tartu, 2006, 124 p.
- 116. **Priit Kupper**. Hydraulic and environmental limitations to leaf water relations in trees with respect to canopy position. Tartu, 2006, 126 p.
- 117. **Heili Ilves**. Stress-induced transposition of Tn4652 in *Pseudomonas Putida*. Tartu, 2006, 120 p.
- 118. Silja Kuusk. Biochemical properties of Hmi1p, a DNA helicase from *Saccharomyces cerevisiae* mitochondria. Tartu, 2006, 126 p.
- 119. Kersti Püssa. Forest edges on medium resolution landsat thematic mapper satellite images. Tartu, 2006, 90 p.
- 120. Lea Tummeleht. Physiological condition and immune function in great tits (*Parus major* 1.): Sources of variation and trade-offs in relation to growth. Tartu, 2006, 94 p.
- 121. **Toomas Esperk**. Larval instar as a key element of insect growth schedules. Tartu, 2006, 186 p.
- 122. Harri Valdmann. Lynx (*Lynx lynx*) and wolf (*Canis lupus*) in the Baltic region: Diets, helminth parasites and genetic variation. Tartu, 2006. 102 p.
- 123. **Priit Jõers**. Studies of the mitochondrial helicase Hmi1p in *Candida albicans* and *Saccharomyces cerevisia*. Tartu, 2006. 113 p.
- 124. Kersti Lilleväli. Gata3 and Gata2 in inner ear development. Tartu, 2007, 123 p.

- 125. Kai Rünk. Comparative ecology of three fern species: Dryopteris carthusiana (Vill.) H.P. Fuchs, D. expansa (C. Presl) Fraser-Jenkins & Jermy and D. dilatata (Hoffm.) A. Gray (Dryopteridaceae). Tartu, 2007, 143 p.
- 126. Aveliina Helm. Formation and persistence of dry grassland diversity: role of human history and landscape structure. Tartu, 2007, 89 p.
- 127. Leho Tedersoo. Ectomycorrhizal fungi: diversity and community structure in Estonia, Seychelles and Australia. Tartu, 2007, 233 p.
- 128. **Marko Mägi**. The habitat-related variation of reproductive performance of great tits in a deciduous-coniferous forest mosaic: looking for causes and consequences. Tartu, 2007, 135 p.
- 129. Valeria Lulla. Replication strategies and applications of Semliki Forest virus. Tartu, 2007, 109 p.
- 130. Ülle Reier. Estonian threatened vascular plant species: causes of rarity and conservation. Tartu, 2007, 79 p.
- 131. **Inga Jüriado**. Diversity of lichen species in Estonia: influence of regional and local factors. Tartu, 2007, 171 p.
- 132. **Tatjana Krama**. Mobbing behaviour in birds: costs and reciprocity based cooperation. Tartu, 2007, 112 p.
- 133. **Signe Saumaa**. The role of DNA mismatch repair and oxidative DNA damage defense systems in avoidance of stationary phase mutations in *Pseudomonas putida*. Tartu, 2007, 172 p.
- 134. **Reedik Mägi**. The linkage disequilibrium and the selection of genetic markers for association studies in european populations. Tartu, 2007, 96 p.
- 135. **Priit Kilgas**. Blood parameters as indicators of physiological condition and skeletal development in great tits (*Parus major*): natural variation and application in the reproductive ecology of birds. Tartu, 2007, 129 p.
- 136. Anu Albert. The role of water salinity in structuring eastern Baltic coastal fish communities. Tartu, 2007, 95 p.
- 137. **Kärt Padari**. Protein transduction mechanisms of transportans. Tartu, 2008, 128 p.
- 138. Siiri-Lii Sandre. Selective forces on larval colouration in a moth. Tartu, 2008, 125 p.
- 139. Ülle Jõgar. Conservation and restoration of semi-natural floodplain meadows and their rare plant species. Tartu, 2008, 99 p.
- 140. Lauri Laanisto. Macroecological approach in vegetation science: generality of ecological relationships at the global scale. Tartu, 2008, 133 p.
- 141. **Reidar Andreson**. Methods and software for predicting PCR failure rate in large genomes. Tartu, 2008, 105 p.
- 142. Birgot Paavel. Bio-optical properties of turbid lakes. Tartu, 2008, 175 p.
- 143. **Kaire Torn**. Distribution and ecology of charophytes in the Baltic Sea. Tartu, 2008, 98 p.
- 144. **Vladimir Vimberg**. Peptide mediated macrolide resistance. Tartu, 2008, 190 p.
- 145. **Daima Örd**. Studies on the stress-inducible pseudokinase TRB3, a novel inhibitor of transcription factor ATF4. Tartu, 2008, 108 p.

- 146. Lauri Saag. Taxonomic and ecologic problems in the genus *Lepraria* (*Stereocaulaceae*, lichenised *Ascomycota*). Tartu, 2008, 175 p.
- 147. Ulvi Karu. Antioxidant protection, carotenoids and coccidians in greenfinches – assessment of the costs of immune activation and mechanisms of parasite resistance in a passerine with carotenoid-based ornaments. Tartu, 2008, 124 p.
- 148. Jaanus Remm. Tree-cavities in forests: density, characteristics and occupancy by animals. Tartu, 2008, 128 p.
- 149. **Epp Moks**. Tapeworm parasites *Echinococcus multilocularis* and *E. granulosus* in Estonia: phylogenetic relationships and occurrence in wild carnivores and ungulates. Tartu, 2008, 82 p.
- 150. Eve Eensalu. Acclimation of stomatal structure and function in tree canopy: effect of light and CO₂ concentration. Tartu, 2008, 108 p.
- 151. **Janne Pullat**. Design, functionlization and application of an *in situ* synthesized oligonucleotide microarray. Tartu, 2008, 108 p.
- 152. Marta Putrinš. Responses of *Pseudomonas putida* to phenol-induced metabolic and stress signals. Tartu, 2008, 142 p.
- 153. Marina Semtšenko. Plant root behaviour: responses to neighbours and physical obstructions. Tartu, 2008, 106 p.
- 154. Marge Starast. Influence of cultivation techniques on productivity and fruit quality of some *Vaccinium* and *Rubus* taxa. Tartu, 2008, 154 p.
- 155. Age Tats. Sequence motifs influencing the efficiency of translation. Tartu, 2009, 104 p.
- 156. **Radi Tegova**. The role of specialized DNA polymerases in mutagenesis in *Pseudomonas putida*. Tartu, 2009, 124 p.
- 157. **Tsipe Aavik**. Plant species richness, composition and functional trait pattern in agricultural landscapes the role of land use intensity and landscape structure. Tartu, 2009, 112 p.
- 158. **Kaja Kiiver**. Semliki forest virus based vectors and cell lines for studying the replication and interactions of alphaviruses and hepaciviruses. Tartu, 2009, 104 p.
- 159. **Meelis Kadaja**. Papillomavirus Replication Machinery Induces Genomic Instability in its Host Cell. Tartu, 2009, 126 p.
- 160. **Pille Hallast**. Human and chimpanzee Luteinizing hormone/Chorionic Gonadotropin beta (*LHB/CGB*) gene clusters: diversity and divergence of young duplicated genes. Tartu, 2009, 168 p.
- 161. Ain Vellak. Spatial and temporal aspects of plant species conservation. Tartu, 2009, 86 p.
- 162. **Triinu Remmel**. Body size evolution in insects with different colouration strategies: the role of predation risk. Tartu, 2009, 168 p.
- 163. **Jaana Salujõe**. Zooplankton as the indicator of ecological quality and fish predation in lake ecosystems. Tartu, 2009, 129 p.
- 164. Ele Vahtmäe. Mapping benthic habitat with remote sensing in optically complex coastal environments. Tartu, 2009, 109 p.

- 165. Liisa Metsamaa. Model-based assessment to improve the use of remote sensing in recognition and quantitative mapping of cyanobacteria. Tartu, 2009, 114 p.
- 166. **Pille Säälik**. The role of endocytosis in the protein transduction by cellpenetrating peptides. Tartu, 2009, 155 p.
- 167. Lauri Peil. Ribosome assembly factors in *Escherichia coli*. Tartu, 2009, 147 p.
- Lea Hallik. Generality and specificity in light harvesting, carbon gain capacity and shade tolerance among plant functional groups. Tartu, 2009, 99 p.
- 169. Mariliis Tark. Mutagenic potential of DNA damage repair and tolerance mechanisms under starvation stress. Tartu, 2009, 191 p.
- 170. **Riinu Rannap**. Impacts of habitat loss and restoration on amphibian populations. Tartu, 2009, 117 p.
- 171. **Maarja Adojaan**. Molecular variation of HIV-1 and the use of this knowledge in vaccine development. Tartu, 2009, 95 p.
- 172. **Signe Altmäe**. Genomics and transcriptomics of human induced ovarian folliculogenesis. Tartu, 2010, 179 p.
- 173. **Triin Suvi**. Mycorrhizal fungi of native and introduced trees in the Seychelles Islands. Tartu, 2010, 107 p.
- 174. **Velda Lauringson**. Role of suspension feeding in a brackish-water coastal sea. Tartu, 2010, 123 p.
- 175. **Eero Talts**. Photosynthetic cyclic electron transport measurement and variably proton-coupled mechanism. Tartu, 2010, 121 p.
- 176. Mari Nelis. Genetic structure of the Estonian population and genetic distance from other populations of European descent. Tartu, 2010, 97 p.
- 177. **Kaarel Krjutškov**. Arrayed Primer Extension-2 as a multiplex PCR-based method for nucleic acid variation analysis: method and applications. Tartu, 2010, 129 p.
- 178. **Egle Köster**. Morphological and genetical variation within species complexes: *Anthyllis vulneraria* s. l. and *Alchemilla vulgaris* (coll.). Tartu, 2010, 101 p.
- 179. Erki Õunap. Systematic studies on the subfamily Sterrhinae (Lepidoptera: Geometridae). Tartu, 2010, 111 p.
- 180. Merike Jõesaar. Diversity of key catabolic genes at degradation of phenol and *p*-cresol in pseudomonads. Tartu, 2010, 125 p.
- 181. **Kristjan Herkül**. Effects of physical disturbance and habitat-modifying species on sediment properties and benthic communities in the northern Baltic Sea. Tartu, 2010, 123 p.
- 182. Arto Pulk. Studies on bacterial ribosomes by chemical modification approaches. Tartu, 2010, 161 p.
- 183. **Maria Põllupüü**. Ecological relations of cladocerans in a brackish-water ecosystem. Tartu, 2010, 126 p.
- 184. **Toomas Silla**. Study of the segregation mechanism of the Bovine Papillomavirus Type 1. Tartu, 2010, 188 p.

- 185. **Gyaneshwer Chaubey**. The demographic history of India: A perspective based on genetic evidence. Tartu, 2010, 184 p.
- 186. **Katrin Kepp**. Genes involved in cardiovascular traits: detection of genetic variation in Estonian and Czech populations. Tartu, 2010, 164 p.
- 187. Virve Sõber. The role of biotic interactions in plant reproductive performance. Tartu, 2010, 92 p.
- 188. **Kersti Kangro**. The response of phytoplankton community to the changes in nutrient loading. Tartu, 2010, 144 p.
- 189. Joachim M. Gerhold. Replication and Recombination of mitochondrial DNA in Yeast. Tartu, 2010, 120 p.
- 190. **Helen Tammert**. Ecological role of physiological and phylogenetic diversity in aquatic bacterial communities. Tartu, 2010, 140 p.
- 191. **Elle Rajandu**. Factors determining plant and lichen species diversity and composition in Estonian *Calamagrostis* and *Hepatica* site type forests. Tartu, 2010, 123 p.
- 192. **Paula Ann Kivistik**. ColR-ColS signalling system and transposition of Tn4652 in the adaptation of *Pseudomonas putida*. Tartu, 2010, 118 p.
- 193. Siim Sõber. Blood pressure genetics: from candidate genes to genomewide association studies. Tartu, 2011, 120 p.
- 194. **Kalle Kipper**. Studies on the role of helix 69 of 23S rRNA in the factordependent stages of translation initiation, elongation, and termination. Tartu, 2011, 178 p.
- 195. **Triinu Siibak**. Effect of antibiotics on ribosome assembly is indirect. Tartu, 2011, 134 p.
- 196. **Tambet Tõnissoo**. Identification and molecular analysis of the role of guanine nucleotide exchange factor RIC-8 in mouse development and neural function. Tartu, 2011, 110 p.
- 197. **Helin Räägel**. Multiple faces of cell-penetrating peptides their intracellular trafficking, stability and endosomal escape during protein transduction. Tartu, 2011, 161 p.
- 198. Andres Jaanus. Phytoplankton in Estonian coastal waters variability, trends and response to environmental pressures. Tartu, 2011, 157 p.
- 199. **Tiit Nikopensius**. Genetic predisposition to nonsyndromic orofacial clefts. Tartu, 2011, 152 p.
- 200. **Signe Värv**. Studies on the mechanisms of RNA polymerase II-dependent transcription elongation. Tartu, 2011, 108 p.
- 201. Kristjan Välk. Gene expression profiling and genome-wide association studies of non-small cell lung cancer. Tartu, 2011, 98 p.
- 202. Arno Põllumäe. Spatio-temporal patterns of native and invasive zooplankton species under changing climate and eutrophication conditions. Tartu, 2011, 153 p.
- 203. Egle Tammeleht. Brown bear (Ursus arctos) population structure, demographic processes and variations in diet in northern Eurasia. Tartu, 2011, 143 p.

- 205. **Teele Jairus**. Species composition and host preference among ectomycorrhizal fungi in Australian and African ecosystems. Tartu, 2011, 106 p.
- 206. Kessy Abarenkov. PlutoF cloud database and computing services supporting biological research. Tartu, 2011, 125 p.
- 207. **Marina Grigorova**. Fine-scale genetic variation of follicle-stimulating hormone beta-subunit coding gene (*FSHB*) and its association with reproductive health. Tartu, 2011, 184 p.
- 208. Anu Tiitsaar. The effects of predation risk and habitat history on butterfly communities. Tartu, 2011, 97 p.
- 209. Elin Sild. Oxidative defences in immunoecological context: validation and application of assays for nitric oxide production and oxidative burst in a wild passerine. Tartu, 2011, 105 p.
- 210. Irja Saar. The taxonomy and phylogeny of the genera *Cystoderma* and *Cystodermella* (Agaricales, Fungi). Tartu, 2012, 167 p.
- 211. **Pauli Saag**. Natural variation in plumage bacterial assemblages in two wild breeding passerines. Tartu, 2012, 113 p.
- 212. Aleksei Lulla. Alphaviral nonstructural protease and its polyprotein substrate: arrangements for the perfect marriage. Tartu, 2012, 143 p.
- 213. **Mari Järve**. Different genetic perspectives on human history in Europe and the Caucasus: the stories told by uniparental and autosomal markers. Tartu, 2012, 119 p.
- 214. Ott Scheler. The application of tmRNA as a marker molecule in bacterial diagnostics using microarray and biosensor technology. Tartu, 2012, 93 p.
- 215. Anna Balikova. Studies on the functions of tumor-associated mucin-like leukosialin (CD43) in human cancer cells. Tartu, 2012, 129 p.
- 216. **Triinu Kõressaar**. Improvement of PCR primer design for detection of prokaryotic species. Tartu, 2012, 83 p.
- 217. Tuul Sepp. Hematological health state indices of greenfinches: sources of individual variation and responses to immune system manipulation. Tartu, 2012, 117 p.
- 218. Rya Ero. Modifier view of the bacterial ribosome. Tartu, 2012, 146 p.
- 219. Mohammad Bahram. Biogeography of ectomycorrhizal fungi across different spatial scales. Tartu, 2012, 165 p.
- 220. Annely Lorents. Overcoming the plasma membrane barrier: uptake of amphipathic cell-penetrating peptides induces influx of calcium ions and downstream responses. Tartu, 2012, 113 p.
- 221. **Katrin Männik**. Exploring the genomics of cognitive impairment: wholegenome SNP genotyping experience in Estonian patients and general population. Tartu, 2012, 171 p.
- 222. Marko Prous. Taxonomy and phylogeny of the sawfly genus *Empria* (Hymenoptera, Tenthredinidae). Tartu, 2012, 192 p.
- 223. **Triinu Visnapuu**. Levansucrases encoded in the genome of *Pseudomonas syringae* pv. tomato DC3000: heterologous expression, biochemical characterization, mutational analysis and spectrum of polymerization products. Tartu, 2012, 160 p.

- 224. Nele Tamberg. Studies on Semliki Forest virus replication and pathogenesis. Tartu, 2012, 109 p.
- 225. **Tõnu Esko**. Novel applications of SNP array data in the analysis of the genetic structure of Europeans and in genetic association studies. Tartu, 2012, 149 p.
- 226. **Timo Arula**. Ecology of early life-history stages of herring *Clupea harengus membras* in the northeastern Baltic Sea. Tartu, 2012, 143 p.
- 227. **Inga Hiiesalu**. Belowground plant diversity and coexistence patterns in grassland ecosystems. Tartu, 2012, 130 p.
- 228. **Kadri Koorem**. The influence of abiotic and biotic factors on small-scale plant community patterns and regeneration in boreonemoral forest. Tartu, 2012, 114 p.
- 229. Liis Andresen. Regulation of virulence in plant-pathogenic pectobacteria. Tartu, 2012, 122 p.
- 230. **Kaupo Kohv**. The direct and indirect effects of management on boreal forest structure and field layer vegetation. Tartu, 2012, 124 p.
- 231. Mart Jüssi. Living on an edge: landlocked seals in changing climate. Tartu, 2012, 114 p.
- 232. Riina Klais. Phytoplankton trends in the Baltic Sea. Tartu, 2012, 136 p.
- 233. **Rauno Veeroja**. Effects of winter weather, population density and timing of reproduction on life-history traits and population dynamics of moose (*Alces alces*) in Estonia. Tartu, 2012, 92 p.
- 234. **Marju Keis**. Brown bear (*Ursus arctos*) phylogeography in northern Eurasia. Tartu, 2013, 142 p.
- 235. **Sergei Põlme**. Biogeography and ecology of *alnus* associated ectomycorrhizal fungi – from regional to global scale. Tartu, 2013, 90 p.
- 236. Liis Uusküla. Placental gene expression in normal and complicated pregnancy. Tartu, 2013, 173 p.
- 237. Marko Lõoke. Studies on DNA replication initiation in *Saccharomyces cerevisiae*. Tartu, 2013, 112 p.
- 238. Anne Aan. Light- and nitrogen-use and biomass allocation along productivity gradients in multilayer plant communities. Tartu, 2013, 127 p.
- 239. Heidi Tamm. Comprehending phylogenetic diversity case studies in three groups of ascomycetes. Tartu, 2013, 136 p.
- 240. Liina Kangur. High-Pressure Spectroscopy Study of Chromophore-Binding Hydrogen Bonds in Light-Harvesting Complexes of Photosynthetic Bacteria. Tartu, 2013, 150 p.
- 241. Margus Leppik. Substrate specificity of the multisite specific pseudouridine synthase RluD. Tartu, 2013, 111 p.
- 242. Lauris Kaplinski. The application of oligonucleotide hybridization model for PCR and microarray optimization. Tartu, 2013, 103 p.
- 243. **Merli Pärnoja**. Patterns of macrophyte distribution and productivity in coastal ecosystems: effect of abiotic and biotic forcing. Tartu, 2013, 155 p.
- 244. **Tõnu Margus**. Distribution and phylogeny of the bacterial translational GTPases and the Mqsr/YgiT regulatory system. Tartu, 2013, 126 p.

- 245. **Pille Mänd**. Light use capacity and carbon and nitrogen budget of plants: remote assessment and physiological determinants. Tartu, 2013, 128 p.
- 246. **Mario Plaas**. Animal model of Wolfram Syndrome in mice: behavioural, biochemical and psychopharmacological characterization. Tartu, 2013, 144 p.
- 247. Georgi Hudjašov. Maps of mitochondrial DNA, Y-chromosome and tyrosinase variation in Eurasian and Oceanian populations. Tartu, 2013, 115 p.
- 248. Mari Lepik. Plasticity to light in herbaceous plants and its importance for community structure and diversity. Tartu, 2013, 102 p.
- 249. Ede Leppik. Diversity of lichens in semi-natural habitats of Estonia. Tartu, 2013, 151 p.
- 250. Ülle Saks. Arbuscular mycorrhizal fungal diversity patterns in boreonemoral forest ecosystems. Tartu, 2013, 151 p.
- 251. Eneli Oitmaa. Development of arrayed primer extension microarray assays for molecular diagnostic applications. Tartu, 2013, 147 p.
- 252. Jekaterina Jutkina. The horizontal gene pool for aromatics degradation: bacterial catabolic plasmids of the Baltic Sea aquatic system. Tartu, 2013, 121 p.
- 253. **Helen Vellau**. Reaction norms for size and age at maturity in insects: rules and exceptions. Tartu, 2014, 132 p.
- 254. **Randel Kreitsberg**. Using biomarkers in assessment of environmental contamination in fish new perspectives. Tartu, 2014, 107 p.
- 255. Krista Takkis. Changes in plant species richness and population performance in response to habitat loss and fragmentation. Tartu, 2014, 141 p.
- 256. Liina Nagirnaja. Global and fine-scale genetic determinants of recurrent pregnancy loss. Tartu, 2014, 211 p.
- 257. **Triin Triisberg**. Factors influencing the re-vegetation of abandoned extracted peatlands in Estonia. Tartu, 2014, 133 p.
- 258. **Villu Soon**. A phylogenetic revision of the *Chrysis ignita* species group (Hymenoptera: Chrysididae) with emphasis on the northern European fauna. Tartu, 2014, 211 p.
- 259. Andrei Nikonov. RNA-Dependent RNA Polymerase Activity as a Basis for the Detection of Positive-Strand RNA Viruses by Vertebrate Host Cells. Tartu, 2014, 207 p.
- 260. Eele Õunapuu-Pikas. Spatio-temporal variability of leaf hydraulic conductance in woody plants: ecophysiological consequences. Tartu, 2014, 135 p.
- Marju Männiste. Physiological ecology of greenfinches: information content of feathers in relation to immune function and behavior. Tartu, 2014, 121 p.
- 262. **Katre Kets**. Effects of elevated concentrations of CO₂ and O₃ on leaf photosynthetic parameters in *Populus tremuloides*: diurnal, seasonal and interannual patterns. Tartu, 2014, 115 p.

- 263. Külli Lokko. Seasonal and spatial variability of zoopsammon communities in relation to environmental parameters. Tartu, 2014, 129 p.
- 264. Olga Žilina. Chromosomal microarray analysis as diagnostic tool: Estonian experience. Tartu, 2014, 152 p.
- 265. **Kertu Lõhmus**. Colonisation ecology of forest-dwelling vascular plants and the conservation value of rural manor parks. Tartu, 2014, 111 p.
- 266. **Anu Aun**. Mitochondria as integral modulators of cellular signaling. Tartu, 2014, 167 p.
- 267. Chandana Basu Mallick. Genetics of adaptive traits and gender-specific demographic processes in South Asian populations. Tartu, 2014, 160 p.
- 268. **Riin Tamme**. The relationship between small-scale environmental heterogeneity and plant species diversity. Tartu, 2014, 130 p.
- 269. Liina Remm. Impacts of forest drainage on biodiversity and habitat quality: implications for sustainable management and conservation. Tartu, 2015, 126 p.
- 270. **Tiina Talve**. Genetic diversity and taxonomy within the genus *Rhinanthus*. Tartu, 2015, 106 p.
- 271. **Mehis Rohtla**. Otolith sclerochronological studies on migrations, spawning habitat preferences and age of freshwater fishes inhabiting the Baltic Sea. Tartu, 2015, 137 p.
- 272. Alexey Reshchikov. The world fauna of the genus *Lathrolestes* (Hymenoptera, Ichneumonidae). Tartu, 2015, 247 p.
- 273. **Martin Pook**. Studies on artificial and extracellular matrix protein-rich surfaces as regulators of cell growth and differentiation. Tartu, 2015, 142 p.
- 274. **Mai Kukumägi**. Factors affecting soil respiration and its components in silver birch and Norway spruce stands. Tartu, 2015, 155 p.
- 275. **Helen Karu**. Development of ecosystems under human activity in the North-East Estonian industrial region: forests on post-mining sites and bogs. Tartu, 2015, 152 p.
- 276. **Hedi Peterson**. Exploiting high-throughput data for establishing relationships between genes. Tartu, 2015, 186 p.
- 277. **Priit Adler**. Analysis and visualisation of large scale microarray data, Tartu, 2015, 126 p.
- 278. Aigar Niglas. Effects of environmental factors on gas exchange in deciduous trees: focus on photosynthetic water-use efficiency. Tartu, 2015, 152 p.
- 279. Silja Laht. Classification and identification of conopeptides using profile hidden Markov models and position-specific scoring matrices. Tartu, 2015, 100 p.
- 280. Martin Kesler. Biological characteristics and restoration of Atlantic salmon *Salmo salar* populations in the Rivers of Northern Estonia. Tartu, 2015, 97 p.
- 281. Pratyush Kumar Das. Biochemical perspective on alphaviral nonstructural protein 2: a tale from multiple domains to enzymatic profiling. Tartu, 2015, 205 p

- 282. **Priit Palta**. Computational methods for DNA copy number detection. Tartu, 2015, 130 p.
- 283. Julia Sidorenko. Combating DNA damage and maintenance of genome integrity in pseudomonads. Tartu, 2015, 174 p.
- 284. Anastasiia Kovtun-Kante. Charophytes of Estonian inland and coastal waters: distribution and environmental preferences. Tartu, 2015, 97 p.
- 285. Ly Lindman. The ecology of protected butterfly species in Estonia. Tartu, 2015, 171 p.
- 286. **Jaanis Lodjak**. Association of Insulin-like Growth Factor I and Corticosterone with Nestling Growth and Fledging Success in Wild Passerines. Tartu, 2016, 113 p.
- 287. Ann Kraut. Conservation of Wood-Inhabiting Biodiversity Semi-Natural Forests as an Opportunity. Tartu, 2016, 141 p.
- 288. **Tiit Örd**. Functions and regulation of the mammalian pseudokinase TRIB3. Tartu, 2016, 182. p.
- 289. **Kairi Käiro**. Biological Quality According to Macroinvertebrates in Streams of Estonia (Baltic Ecoregion of Europe): Effects of Human-induced Hydromorphological Changes. Tartu, 2016, 126 p.
- 290. Leidi Laurimaa. *Echinococcus multilocularis* and other zoonotic parasites in Estonian canids. Tartu, 2016, 144 p.
- 291. Helerin Margus. Characterization of cell-penetrating peptide/nucleic acid nanocomplexes and their cell-entry mechanisms. Tartu, 2016, 173 p.
- 292. **Kadri Runnel**. Fungal targets and tools for forest conservation. Tartu, 2016, 157 p.
- 293. Urmo Võsa. MicroRNAs in disease and health: aberrant regulation in lung cancer and association with genomic variation. Tartu, 2016, 163 p.
- 294. Kristina Mäemets-Allas. Studies on cell growth promoting AKT signaling pathway – a promising anti-cancer drug target. Tartu, 2016, 146 p.
- 295. **Janeli Viil**. Studies on cellular and molecular mechanisms that drive normal and regenerative processes in the liver and pathological processes in Dupuytren's contracture. Tartu, 2016, 175 p.
- 296. Ene Kook. Genetic diversity and evolution of *Pulmonaria angustifolia* L. and *Myosotis laxa sensu lato* (Boraginaceae). Tartu, 2016, 106 p.
- 297. Kadri Peil. RNA polymerase II-dependent transcription elongation in *Saccharomyces cerevisiae*. Tartu, 2016, 113 p.
- 298. **Katrin Ruisu**. The role of RIC8A in mouse development and its function in cell-matrix adhesion and actin cytoskeletal organisation. Tartu, 2016, 129 p.
- 299. Janely Pae. Translocation of cell-penetrating peptides across biological membranes and interactions with plasma membrane constituents. Tartu, 2016, 126 p.
- 300. Argo Ronk. Plant diversity patterns across Europe: observed and dark diversity. Tartu, 2016, 153 p.

- 301. **Kristiina Mark**. Diversification and species delimitation of lichenized fungi in selected groups of the family Parmeliaceae (Ascomycota). Tartu, 2016, 181 p.
- 302. Jaak-Albert Metsoja. Vegetation dynamics in floodplain meadows: influence of mowing and sediment application. Tartu, 2016, 140 p.
- 303. **Hedvig Tamman**. The GraTA toxin-antitoxin system of *Pseudomonas putida*: regulation and role in stress tolerance. Tartu, 2016, 154 p.
- 304. **Kadri Pärtel**. Application of ultrastructural and molecular data in the taxonomy of helotialean fungi. Tartu, 2016, 183 p.
- 305. **Maris Hindrikson**. Grey wolf (*Canis lupus*) populations in Estonia and Europe: genetic diversity, population structure and -processes, and hybridization between wolves and dogs. Tartu, 2016, 121 p.
- 306. **Polina Degtjarenko**. Impacts of alkaline dust pollution on biodiversity of plants and lichens: from communities to genetic diversity. Tartu, 2016, 126 p.
- 307. Liina Pajusalu. The effect of CO₂ enrichment on net photosynthesis of macrophytes in a brackish water environment. Tartu, 2016, 126 p.
- 308. Stoyan Tankov. Random walks in the stringent response. Tartu, 2016, 94 p.
- 309. Liis Leitsalu. Communicating genomic research results to populationbased biobank participants. Tartu, 2016, 158 p.
- 310. **Richard Meitern**. Redox physiology of wild birds: validation and application of techniques for detecting oxidative stress. Tartu, 2016, 134 p.
- 311. Kaie Lokk. Comparative genome-wide DNA methylation studies of healthy human tissues and non-small cell lung cancer tissue. Tartu, 2016, 127 p.
- 312. Mihhail Kurašin. Processivity of cellulases and chitinases. Tartu, 2017, 132 p.
- 313. Carmen Tali. Scavenger receptors as a target for nucleic acid delivery with peptide vectors. Tartu, 2017, 155 p.
- 314. **Katarina Oganjan**. Distribution, feeding and habitat of benthic suspension feeders in a shallow coastal sea. Tartu, 2017, 132 p.
- 315. **Taavi Paal**. Immigration limitation of forest plants into wooded landscape corridors. Tartu, 2017, 145 p.
- 316. **Kadri Õunap**. The Williams-Beuren syndrome chromosome region protein WBSCR22 is a ribosome biogenesis factor. Tartu, 2017, 135 p.
- 317. **Riin Tamm**. In-depth analysis of factors affecting variability in thiopurine methyltransferase activity. Tartu, 2017, 170 p.
- 318. Keiu Kask. The role of RIC8A in the development and regulation of mouse nervous system. Tartu, 2017, 184 p.
- 319. **Tiia Möller**. Mapping and modelling of the spatial distribution of benthic macrovegetation in the NE Baltic Sea with a special focus on the eelgrass *Zostera marina* Linnaeus, 1753. Tartu, 2017, 162 p.
- 320. Silva Kasela. Genetic regulation of gene expression: detection of tissueand cell type-specific effects. Tartu, 2017, 150 p.

- 321. **Karmen Süld**. Food habits, parasites and space use of the raccoon dog *Nyctereutes procyonoides*: the role of an alien species as a predator and vector of zoonotic diseases in Estonia. Tartu, 2017, p.
- 322. **Ragne Oja**. Consequences of supplementary feeding of wild boar concern for ground-nesting birds and endoparasite infection. Tartu, 2017, 141 p.
- 323. **Riin Kont**. The acquisition of cellulose chain by a processive cellobiohydrolase. Tartu, 2017, 117 p.
- 324. Liis Kasari. Plant diversity of semi-natural grasslands: drivers, current status and conservation challenges. Tartu, 2017, 141 p.
- 325. Sirgi Saar. Belowground interactions: the roles of plant genetic relatedness, root exudation and soil legacies. Tartu, 2017, 113 p.
- 326. **Sten Anslan**. Molecular identification of Collembola and their fungal associates. Tartu, 2017, 125 p.
- 327. **Imre Taal**. Causes of variation in littoral fish communities of the Eastern Baltic Sea: from community structure to individual life histories. Tartu, 2017, 118 p.
- 328. Jürgen Jalak. Dissecting the Mechanism of Enzymatic Degradation of Cellulose Using Low Molecular Weight Model Substrates. Tartu, 2017, 137 p.
- 329. Kairi Kiik. Reproduction and behaviour of the endangered European mink (*Mustela lutreola*) in captivity. Tartu, 2018, 112 p.
- 330. **Ivan Kuprijanov**. Habitat use and trophic interactions of native and invasive predatory macroinvertebrates in the northern Baltic Sea. Tartu, 2018, 117 p.
- 331. **Hendrik Meister**. Evolutionary ecology of insect growth: from geographic patterns to biochemical trade-offs. Tartu, 2018, 147 p.
- 332. **Ilja Gaidutšik.** Irc3 is a mitochondrial branch migration enzyme in *Saccharomyces cerevisiae*. Tartu, 2018, 161 p.
- 333. Lena Neuenkamp. The dynamics of plant and arbuscular mycorrhizal fungal communities in grasslands under changing land use. Tartu, 2018, 241 p.
- 334. Laura Kasak. Genome structural variation modulating the placenta and pregnancy maintenance. Tartu, 2018, 181 p.
- 335. Kersti Riibak. Importance of dispersal limitation in determining dark diversity of plants across spatial scales. Tartu, 2018, 133 p.
- 336. Liina Saar. Dynamics of grassland plant diversity in changing landscapes. Tartu, 2018, 206 p.
- 337. **Hanna Ainelo.** Fis regulates *Pseudomonas putida* biofilm formation by controlling the expression of *lapA*. Tartu, 2018, 143 p.
- 338. **Natalia Pervjakova.** Genomic imprinting in complex traits. Tartu, 2018, 176 p.
- 339. Andrio Lahesaare. The role of global regulator Fis in regulating the expression of *lapF* and the hydrophobicity of soil bacterium *Pseudomonas putida*. Tartu, 2018, 124 p.

- 340. **Märt Roosaare.** *K*-mer based methods for the identification of bacteria and plasmids. Tartu, 2018, 117 p.
- 341. **Maria Abakumova.** The relationship between competitive behaviour and the frequency and identity of neighbours in temperate grassland plants. Tartu, 2018, 104 p.
- 342. Margus Vilbas. Biotic interactions affecting habitat use of myrmecophilous butterflies in Northern Europe. Tartu, 2018, 142 p.
- 343. Liina Kinkar. Global patterns of genetic diversity and phylogeography of *Echinococcus granulosus* sensu stricto – a tapeworm species of significant public health concern. Tartu, 2018, 147 p.
- 344. **Teivi Laurimäe.** Taxonomy and genetic diversity of zoonotic tapeworms in the species complex of *Echinococcus granulosus* sensu lato. Tartu, 2018, 143 p.
- 345. **Tatjana Jatsenko.** Role of translesion DNA polymerases in mutagenesis and DNA damage tolerance in Pseudomonads. Tartu, 2018, 216 p.
- 346. Katrin Viigand. Utilization of α-glucosidic sugars by *Ogataea (Hanse-nula) polymorpha*. Tartu, 2018, 148 p.
- 347. Andres Ainelo. Physiological effects of the *Pseudomonas putida* toxin grat. Tartu, 2018, 146 p.
- 348. **Killu Timm**. Effects of two genes (DRD4 and SERT) on great tit (*Parus major*) behaviour and reproductive traits. Tartu, 2018, 117 p.
- 349. Petr Kohout. Ecology of ericoid mycorrhizal fungi. Tartu, 2018, 184 p.
- 350. **Gristin Rohula-Okunev**. Effects of endogenous and environmental factors on night-time water flux in deciduous woody tree species. Tartu, 2018, 184 p.
- 351. **Jane Oja.** Temporal and spatial patterns of orchid mycorrhizal fungi in forest and grassland ecosystems. Tartu, 2018, 102 p.
- 352. **Janek Urvik**. Multidimensionality of aging in a long-lived seabird. Tartu, 2018, 135 p.
- 353. **Lisanna Schmidt**. Phenotypic and genetic differentiation in the hybridizing species pair *Carex flava* and *C. viridula* in geographically different regions. Tartu, 2018, 133 p.
- 354. **Monika Karmin.** Perspectives from human Y chromosome phylogeny, population dynamics and founder events. Tartu, 2018, 168 p.
- 355. **Maris Alver.** Value of genomics for atherosclerotic cardiovascular disease risk prediction. Tartu, 2019, 148 p.
- 356. Lehti Saag. The prehistory of Estonia from a genetic perspective: new insights from ancient DNA. Tartu, 2019, 171 p.
- 357. **Mari-Liis Viljur**. Local and landscape effects on butterfly assemblages in managed forests. Tartu, 2019, 115 p.
- 358. **Ivan Kisly.** The pleiotropic functions of ribosomal proteins eL19 and eL24 in the budding yeast ribosome. Tartu, 2019, 170 p.
- 359. **Mikk Puustusmaa**. On the origin of papillomavirus proteins. Tartu, 2019, 152 p.

- 360. **Anneliis Peterson**. Benthic biodiversity in the north-eastern Baltic Sea: mapping methods, spatial patterns, and relations to environmental gradients. Tartu, 2019, 159 p.
- 361. Erwan Pennarun. Meandering along the mtDNA phylogeny; causerie and digression about what it can tell us about human migrations. Tartu, 2019, 162 p.
- 362. **Karin Ernits**. Levansucrase Lsc3 and endo-levanase BT1760: characterization and application for the synthesis of novel prebiotics. Tartu, 2019, 217 p.
- 363. **Sille Holm**. Comparative ecology of geometrid moths: in search of contrasts between a temperate and a tropical forest. Tartu, 2019, 135 p.
- 364. **Anne-Mai Ilumäe.** Genetic history of the Uralic-speaking peoples as seen through the paternal haplogroup N and autosomal variation of northern Eurasians. Tartu, 2019, 172 p.